

METALLURGICAL LABORATORY

Вета Laв No.M10198- CS4-01/ LS3 Воттом, Rev. 1	TESORO REFINING AND MARKETING COMPANY	CUSTOMER P.O. No.: 4501667904
PART: 6600-E HEAT EXCHANGER CS4	ANACORTES REFINERY 10200 W. MARCH POINT ROAD T91WA4428 ANACORTES. WA 98221	DATE: SEPTEMBER 20, 2010
01/BOTTOM PART 18/14	, w. (sex. (25), 1.1/16522	PAGE 1 OF 55

### LABORATORY REPORT-CS4-01/ LS3 Bottom

CONTACT:	JIM MCVAY
ISSUED BY:	Mark Bridavsky
TELEPHONE EXTENSION:	440-604-9862
Mail stop:	A- BETA
REVIEWED BY :	JEFF BLOUGH

#### **REPORT ISSUED TO:**

Jim McVav	Robert J. Hall	Robert Parker
y		

### THE FOLLOWING CHANGES/ADDITIONS ARE MADE IN THIS REPORT:

- 1. Added source references to the Tables 2, 3 and 4
- 2. Changed Table 1
- 3. Added the results of the bundle guides angle evaluation chemistry, Rockwell hardness, and microphotographs (Figures 21 through 23).

**SAMPLE DESCRIPTION**: A heat exchanger failed and a test protocol was developed for the failure analysis of the component. This test protocol and its addendum, as of this date and contained in Attachment 1, were developed and signed by Tesoro Companies, Division of Occupational Safety and Health and U.S. Chemical Safety Board. FirstEnergy BETA Laboratory was selected as the referee test laboratory to perform the testing requirements of test protocol. The test protocol was not specific as to the test samples to be removed from the heat exchanger or the test locations/test parameters for each specific test within the test sample. Therefore it was agreed

"The laboratory, acting as a referee laboratory, will be supplied the locations to take the test samples and the type of test and test parameters to be performed at each location on the test sample, i.e. magnification, hardness load/test method. The signatory parties or their technical representatives that are present in the laboratory at the time shall make those decisions and give that information directly to the laboratory. Comments from other technical experts will be considered and factored into the signatory parties or their technical representative's decisions but all decisions on protocol or samples shall remain as decisions of the signatory parties or their representatives."

Additionally it was determined that BETA laboratory as a referee test laboratory is to report the data obtained but not give any interpretation or conclusion on any data, or on details in the photos.

This interpretive report is a result of testing/analysis derived from material, information and/or specifications furnished by the customer and is confidential and is intended for the customer only. If you are receiving it in error, please advise immediately. Further, you are prohibited from disclosing, copying, distributing or using any of this information without written approval from Beta Lab. This report shall not be reproduced except in its entirety and, in any case, without prior written approval from Beta Lab. Except for such obligations as are set forth in the Agreement between Beta Lab and its customer for whom this work has been performed, neither the party preparing this report nor any person acting on its behalf. Makes any warranty or representation, express or implied, including merchantability or fitness for a particular purpose, with respect to the accuracy, completeness or usefulness of the information contained in this report, or that the use of any information, apparatus method or process disclosed from this report does not infringe upon privately owned rights or intellectual property; or Assumes any liability with respect to the use of, or for damages, including consequential or punitive damages, resulting from the use of, any information, apparatus, method or process disclosed in this report.



METALLURGICAL LABORATORY

ВЕТА LAB NO.M10198- CS4-01/ LS3 ВОТТОМ, REV. 1	TESORO REFINING AND MARKETING COMPANY	CUSTOMER P.O. No.: 4501667904
PART: 6600-E HEAT EXCHANGER CS4 01/BOTTOM PART 18/14	ANACORTES REFINERY 10200 W. MARCH POINT ROAD T91WA4428 ANACORTES, WA 98221	Date: September 20, 2010
	,,,,,,,,,,,,,,,,,,,,,,,,,,,,,,,,,,,,,,,	Page 2 of 55

### LABORATORY REPORT-CS4-01/ LS3 Bottom

On June 5, 2010 the heat exchanger arrived at Halvorsen Company's warehouse, in a June 11, 2010 meeting locations were selected for sample removal and on June 12, 2010 samples were cut by Halvorsen for submittal to BETA laboratory. The results of the receipt inspection for the heat exchanger at Halvorsen Companies warehouse are contained in FirstEnergy's Report titled M10198- Receipt Inspection dated July 29, 2010.

In this report the LS# and CS# refer to longitudinal and circumferential weld seams, respectively, while the part number refers to the chain of custody. This report is the fifth in a series of the reports on failed parts of 6600E heat exchanger. The following is a list of previous reports:

M10198- Receipt Inspection July 29, 2010 M10198- CS4 Findings August 5, 2010

M10198-LS3 Bottom Findings July 30, 2010. M10198 LS2-CS3 Tee Indications Findings Aug. 13, 2010

<u>TEST PERFORMED:</u> The tests on the exchanger parts included visual examination, chemical analysis via Vacuum Spectrometry, SEM/EDS and LECO carbon, macro and micro-hardness measurements, and photomicroscopy. The details of the apparatus utilized and the test procedures are given in Table 1 and Attachment 2.

**TEST RESULTS**: The heat exchanger weld seams had been previously labeled as shown in Figure 1 and the same labeling was used for this report.

The piece labeled 18 with a part of the weld CS4, as well as a matching small piece labeled 19E from the Can 4 are subjects of evaluation in this report. The parts are shown on Figures 2 through 4.

Four locations were selected, by others, for metallurgical mounting. The locations on pieces and the photos of the etched mounts are shown in Figures 5 and 6. The mounts were examined in the un-etched and etched conditions and photomicrographs were taken as selected by others. The photomicrographs are shown in Figures 7 through 33. On Figures 34 and 35 the micro-hardness graphs and tables are shown.

Later the evaluation of the angle irons (the bundle guides, sample 18 M2) base metal and welds was performed and the results have been added to this report.

The chemical composition of the base metal of the cans 3 and 4, as well as the chemistry of the SC4 weld metal are in Table 2. The Rockwell hardness of the cans 3 and 4 base metal in Table 3. Table 4 shows the spread of the micro-hardness in the cans 3 and 4 base metal, HAZ, and weld metal. The chemistry of the weld metal attaching the bundle guides to the I.D. of the can 3 as well as the micro-hardness are in Table 5.

The chemical composition of the bundle guide base metal, and Rockwell hardness are in Table 6.



METALLURGICAL LABORATORY

Вета Lab No.M10198- CS4-01/ LS3 Воттом, Rev. 1	TESORO REFINING AND MARKETING COMPANY	CUSTOMER P.O. No.: 4501667904
PART: 6600-E HEAT EXCHANGER CS4	ANACORTES REFINERY 10200 W. MARCH POINT ROAD T91WA4428 ANACORTES, WA 98221	DATE: SEPTEMBER 20, 2010
01/BOTTOM PART 18/14	, , , , , , , , , , , , , , , , , , , ,	PAGE 3 OF 55

### LABORATORY REPORT-CS4-01/ LS3 Bottom

## TABLE 1 TESTS PERFORMED

(See Attachment 2 for Test/Equipment Specifications)

TEST	METHOD OR INSTRUMENT	PERFORMED BY	Location, Date	RESULTS LOCATION
VISUAL EXAMINATION	LECO SZH STEREO MACROSCOPE OR PORTRAIT CAMERA	J. BLOUGH AND M. BRIDAVSKY	HALVORSEN & BETA, VARIOUS	Test results
CHEMICAL ANALYSIS	THERMO ARL-3460 OE SPECTROMETER	M. TASCAR	BETA, 6/25/2010	TABLE 2, 6
Carbon Analysis	Leco Carbon/Sulfur Determination CS-444	M. Belviso	BETA, 7/26/2010	Table 2, 6
ROCKWELL HARDNESS	Wilson Rockwell 524THardness Tester	M, Tascar	BETA, 7/26/10	Table 3, 6
KNOOP/VICKERS, SEMI-MACRO VICKERS	Instron Tukon 2100B Hardness Tester, Model T2100BR1942	M. Tascar	BETA, 7/31/2010	Tables 4 & 5 Figures 34 & 35
OPTICAL METALLOGRAPHY	LECO PMG-3 OPTICAL MICROSCOPE	M. BRIDAVSKY	BETA, Various	Figures 11-33



METALLURGICAL LABORATORY

BETA LAB NO.M10198- CS4-01/ LS3
BOTTOM, REV. 1

TESORO REFINING AND MARKETING COMPANY
ANACORTES REFINERY
10200 W. MARCH POINT ROAD T91WA4428
ANACORTES, WA 98221

PAGE 4 OF 55

### LABORATORY REPORT-CS4-01/LS3 Bottom

# TABLE 2 CHEMICAL ANALYSIS FOR BASE METAL AND WELD DEPOSITS (THE DATA ARE FROM PREVIOUS REPORT M10198-LS3 BOTTOM FINDINGS, JULY 30, 2010)

SAMPLE IDENTIFICATION		CHEMICAL COMPOSITION, WT. %										
	С	Sı	Р	S	MN	Nı	CR	Мо	V	Cu	Co	AL
14-3 CAN 3	0.260	0.23	0.008	0.021	0.60	0.12	0.13	0.02	<0.001	0.18	0.01	0.01
SA- 515 GRADE 70	0.31	0.13- 0.45	0.035 MAX	0.035 MAX	1.30 MAX	NS	NS	NS	NS	NS	NS	NS

SAMPLE IDENTIFICATION		CHEMICAL COMPOSITION, WT. %										
	С	Sı	Р	S	Mn	Nı	CR	Мо	V	Cu	Co	AL
19E CAN 4	0.285	0.25	0.008	0.031	0.65	0.11	0.10	0.03	<0.001	0.13	0.01	0.005
19E CAN 4 CLAD	0.067	0.61	0.016	0.012	1.67	13.02	17.37	2.3	0.06	0.14	0.32	0.002
SA- 515 GRADE 70	0.31	0.13- 0.45	0.035 MAX	0.035 MAX	1.30 MAX	NS	NS	NS	NS	NS	NS	NS
SA 240 TYPE 316 S31600 <b>▲</b>	0.08 MAX	0.75 MAX	0.045 MAX	0.030 MAX	2.00 MAX	10.00- 14.00	16.00- 18.00	2.00- 3.00	NS	NS	NS	NS

19W CS4 OD CROWN	0.08	0.53	0.011	0.020	1.07	0.06	0.07	0.02	0.001	0.13	0.001	0.005
19W CS4 ID SURFACE	0.05	0.69	0.14	0.16	1.18	12.37	19.42	2.80	0.03	0.05	0.05	ND
SFA 5.1 (E7016, E7018)*	NS	0.75 MAX	NS	NS	1.60 MAX	0.30 MAX	0.20 MAX	0.30 MAX	0.08 MAX	NS	NS	NS
SFA 5.17 (EM11K)	0.07- 0.15	0.65- 0.85	0.030	0.025	1.00- 1.50	NS	NS	NS	NS	0.35	NS	NS
SFA 5.17 (EL12)	0.04- 0.14	0.10 MAX	0.030 MAX	0.030 MAX	0.25- 0.60	NS	NS	NS	NS	0.35	NS	NS
SFA 5.17 (EM12K)	0.05- 0.15	0.10- 0.35	0.030 MAX	0.030 MAX	0.80- 1.25	NS	NS	NS	NS	0.35	NS	NS

NOTES: NS = NOT SPECIFIED, ND = NOT DETECTED

NO ALLOYS OR WELD WIRE GRADES WERE SPECIFIED SO TYPICAL ARE PRESENTED

SA-515 SPECIFICATION FOR PRESSURE VESSEL PLATES, CARBON STEEL, FOR INTERMEDIATE-AND HIGHER-TEMPERATURE SERVICE – JULY 2003 ADDENDUM

SA-240 SPECIFICATION FOR HEAT-RESISTING CHROMIUM AND CHROMIUM-NICKEL STAINLESS STEEL PLATE, SHEET, AND STRIP FOR PRESSURE VESSELS

SFA 5.1 SPECIFICATION FOR CARBON STEEL ELECTRODES FOR SHIELD METAL ARC WELDING-JULY 2003 ADDENDUM

SFA 5.17 SPECIFICATION FOR CARBON STEEL ELECTRODES AND FLUXES FOR SUBMERGED ARC WELDING-JULY 2003 ADDENDUM

<sup>\*</sup> TOTAL OF MN+NI+CR+MO+V 1.75 MAX



METALLURGICAL LABORATORY

ETA LAB NO.M10198- CS4-01/ LS3 ОТТОМ, REV. 1	TESORO REFINING AND MARKETING COMPANY	CUSTOMER P.O. No.: 4501667904	
PART: 6600-E HEAT EXCHANGER CS4	ANACORTES REFINERY 10200 W. MARCH POINT ROAD T91WA4428 ANACORTES, WA 98221	Date: September 20, 2010	
01/BOTTOM PART 18/14	,,,,,,,,,,,,,,,,,,,,,,,,,,,,,,,,,,,,,,,	PAGE 5 OF 55	

### LABORATORY REPORT-CS4-01/ LS3 Bottom

# TABLE 3 ROCKWELL (HRB) HARDNESS OF PLATE CROSS SECTION (THE DATA ARE FROM PREVIOUS REPORT M10198-LS3 BOTTOM FINDINGS, JULY 30, 2010)

SAMPLE	Hardness								
IDENTIFICATION	Мінімим	Махімим	Average	NUMBER OF INDENTATIONS					
Can 4	79.3	80.2	79.8	7					
CAN 3	82.5	83.7	83.1	7					

# TABLE 4 SPREAD OF MICRO-HARDNESS MEASUREMENTS VICKERS 500Gm (HV $_{500}$ ) (THE DATA ARE FROM PREVIOUS REPORT M10198-LS3 BOTTOM FINDINGS JULY 30, 2010)

Location	CS4			
Base Metal	141-226			
Can 3	141-220			
Base Metal	146-172			
Can 4	140-172			
HAZ Can 3	145-218			
HAZ Can 4	138-221			
Weld Metal	161-242			
Notes:				
HAZ = heat Af	HAZ = heat Affected Zone			

# TABLE 5\* CHEMISTRY (BY SEM/EDS) AND MICROHARDNESS HV<sub>500</sub> OF WELD METAL OF THE BUNDLE GUIDES TO THE CAN 3 I.D. JOINT

Test Objects	Chemical Composition, wt. %					Hardness			
	Si	Cr	Mn	Fe	Ni	Minimum	Maximum	Average	Number of Indentations
18 – M1 Weld Metal	0.4	0	0.8	98.8	0	189	215	205	9
18 – M2 Weld Metal	0.4	13.6	1.0	76.3	8.8	172	391	283	9

<sup>\*</sup> The transverse hardness readings of the welding joint are on Figures 34 and 35 of this report



METALLURGICAL LABORATORY

Вета Lab No.M10198- CS4-01/ LS3 Воттом, Rev. 1	TESORO REFINING AND MARKETING COMPANY	CUSTOMER P.O. NO.: 4501667904		
PART: 6600-E HEAT EXCHANGER CS4 01/BOTTOM PART 18/14	ANACORTES REFINERY 10200 W. MARCH POINT ROAD T91WA4428 ANACORTES, WA 98221	DATE: SEPTEMBER 20, 2010		
	,,,,,,,,,,,,,,,,,,,,,,,,,,,,,,,,,,,,,,,	PAGE 6 OF 55		

## LABORATORY REPORT-CS4-01/ LS3 Bottom TABLE 6

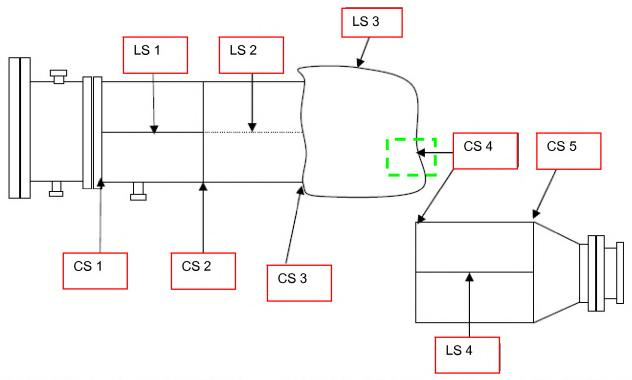
## CHEMISTRY (BY VACUUM SPECTROMETR, CARBON BY LECO CARBON/SULFUR DETERMINATION CS-444 ) OF THE BUNDLE GUIDE ANGLE AND ROCKWELL HARDNESS

	С	hemical	compos	ition, wt.	%	Hardness, HRB (converted from HRA)			
Test Object	С	Si	s	Р	Mn	Min	Max	Average	Number of indentations
Sample 18 M2 Angle Base Metal	0.14	0.07	0.014	0.006	0.58	30	57	48	8
ASTM A 36-00, Standard Specification for Carbon Structural Steel	0.26 max	0.40 max	0.05 max	0.04 max	NS	NA	NA	NA	NA


NA – not applicable NS – not specified  
 BETA LAB NO.M10198- CS4-01/ LS3 BOTTOM, REV. 1
 TESORO REFINING AND MARKETING COMPANY ANACORTES REFINERY 10200 W. MARCH POINT ROAD T91WA4428 ANACORTES, WA 98221
 CUSTOMER P.O. NO.: 4501667904

 DATE: SEPTEMBER 20, 2010
 DATE: SEPTEMBER 20, 2010

### LABORATORY REPORT-CS4-01/ LS3 Bottom



Sketch of main heat exchanger Cans 1-3 and separated back head Can 4- green dotted line is item for this report



Location for CS4-01 item

Figure 1 Un-packed Main Heat Exchanger part of the 6600E heat exchanger



METALLURGICAL LABORATORY

ВЕТА LAB NO.M10198- CS4-01/ LS3 ВОТТОМ, REV. 1

PART: 6600-E HEAT EXCHANGER CS4 01/BOTTOM PART 18/14

TESORO REFINING AND MARKETING COMPANY ANACORTES REFINERY 10200 W. MARCH POINT ROAD T91WA4428 ANACORTES, WA 98221 CUSTOMER P.O. No.: 4501667904

DATE: SEPTEMBER 20, 2010

PAGE 8 OF 55

### LABORATORY REPORT-CS4-01/LS3 Bottom





Location of CS4-01 part (green arrow)



View from OD with CS4 on top and deformed saddle below



View during cutting from OD with CS4 on top and deformed saddle below which had to be cut along the fillet attachment weld to relieve sample

Figure 2



METALLURGICAL LABORATORY

Вета Lab No.M10198- CS4-01/ LS3 Воттом, Rev. 1

PART: 6600-E HEAT EXCHANGER CS4 01/BOTTOM PART 18/14

TESORO REFINING AND MARKETING COMPANY ANACORTES REFINERY 10200 W. MARCH POINT ROAD T91WA4428 ANACORTES, WA 98221 CUSTOMER P.O. No.: 4501667904

DATE: SEPTEMBER 20, 2010

PAGE 9 OF 55

### LABORATORY REPORT-CS4-01/LS3 Bottom



CS4-01 ID VIEW. SAMPLES MARKED FOR REMOVAL

SAME AS ABOVE BUT OD VIEW

Figure 3

PART: 6600-E HEAT EXCHANGER CS4 01/BOTTOM PART 18/14

TESORO REFINING AND MARKETING COMPANY ANACORTES REFINERY 10200 W. MARCH POINT ROAD T91WA4428 ANACORTES, WA 98221 CUSTOMER P.O. No.: 4501667904

DATE: SEPTEMBER 20, 2010

PAGE 10 OF 55

### LABORATORY REPORT-CS4-01/LS3 Bottom





Fracture surface of Part 18.

Figure 4

INDICATE THE PLAIN TO BE POLISHED,



METALLURGICAL LABORATORY

Вета Lab No.M10198- CS4-01/ LS3 Воттом, Rev. 1


PART: 6600-E HEAT EXCHANGER CS4 01/BOTTOM PART 18/14


TESORO REFINING AND MARKETING COMPANY ANACORTES REFINERY 10200 W. MARCH POINT ROAD T91WA4428 ANACORTES, WA 98221 CUSTOMER P.O. No.: 4501667904

DATE: SEPTEMBER 20, 2010

PAGE 11 OF 55


### LABORATORY REPORT-CS4-01/LS3 Bottom






SAMPLE 18-M1 UN-ETCHED-RING IS LIGHT ARTIFACT

SAMPLE 18-M1 ETCHED



SAMPLE 18-M2 UN-ETCHED-RING IS LIGHT ARTIFACT



SAMPLE 18-M2 ETCHED

Figure 5- ID on top