

PART: 6600-E HEAT EXCHANGER LS2-CS3 TEE INDICATIONS PART 16-1 TESORO REFINING AND MARKETING COMPANY ANACORTES REFINERY 10200 W. MARCH POINT ROAD T91WA4428 ANACORTES, WA 98221 CUSTOMER P.O. NO.: 4501667904

DATE: AUGUST 13, 2010

PAGE 1 OF 45

LABORATORY REPORT- LS2-CS3 TEE INDICATIONS FINDINGS

CONTACT:	JIM MCVAY
ISSUED BY:	JEFF BLOUGH
TELEPHONE EXTENSION:	440-604-9843
MAIL STOP:	A- BETA
REVIEWED BY :	DAVE KLESCH

REPORT ISSUED TO:

Jim McVav	Robert J. Hall	Robert Parker	
enn meray	Itesercerrian	Itesert antei	

SAMPLE DESCRIPTION: A heat exchanger failed and a test protocol was developed for the failure analysis of the component. This test protocol and its addendum, as of this date and contained in Attachment 1, were developed and signed by Tesoro Companies, Division of Occupational Safety and Health and U.S. Chemical Safety Board. FirstEnergy BETA Laboratory was selected as the referee test laboratory to perform the testing requirements of test protocol. The test protocol was not specific as to the test samples to be removed from the heat exchanger or the test locations/test parameters for each specific test within the test sample. Therefore it was agreed

"The laboratory, acting as a referee laboratory, will be supplied the locations to take the test samples and the type of test and test parameters to be performed at each location on the test sample, i.e. magnification, hardness load/test method. The signatory parties or their technical representatives that are present in the laboratory at the time shall make those decisions and give that information directly to the laboratory. Comments from other technical experts will be considered and factored into the signatory parties or their technical representative's decisions but all decisions on protocol or samples shall remain as decisions of the signatory parties or their representatives."

Additionally it was determined that BETA laboratory as a referee test laboratory is to report the data obtained but not give any interpretation or conclusion on any data, or on details in the photo.

On June 5, 2010 the heat exchanger arrived at Halvorsen Company's warehouse, in a June 11, 2010 meeting locations were selected for sample removal and on June 12, 2010 samples were cut by Halvorsen for submittal to BETA laboratory.

This interpretive report is a result of testing/analysis derived from material, information and/or specifications furnished by the customer and is confidential and is intended for the customer only. If you are receiving it in error, please advise immediately. Further, you are prohibited from disclosing, copying, distributing or using any of this information without written approval from Beta Lab. This report shall not be reproduced except in its entirety and, in any case, without prior written approval from Beta Lab. This report shall not be reproduced except in its entirety and, in any case, without prior work fas been performed, neither the article yand is customer for whom this work has been performed, neither the article yand is report on any person acting on its behalf: Makes any warranty or representation, express or implied, including merchantability or fitness for a particular purpose, with respect to the accuracy, completeness or usefulness of the information contained in this report, or that the use of any information, apparatus method or process disclosed from this report does not infinge upon privately owned rights or intellectual property; or Assumes any liability with respect to the use of, any information, apparatus, method or process disclosed in this report.



PART: 6600-E HEAT EXCHANGER LS2-CS3 TEE INDICATIONS PART 16-1 TESORO REFINING AND MARKETING COMPANY ANACORTES REFINERY 10200 W. MARCH POINT ROAD T91WA4428 ANACORTES, WA 98221 CUSTOMER P.O. NO.: 4501667904

DATE: AUGUST 13, 2010

PAGE 2 OF 45

LABORATORY REPORT- LS2-CS3 TEE INDICATIONS FINDINGS

In this report the LS# and CS# refer to longitudinal and circumferential weld seams, respectively, while the part number refers to the chain of custody. This report is the fourth of a series on failed parts of 6600E heat exchanger. The following is a list of previous reports:

M10198- Receipt Inspection July 29, 2010 M10198- CS4 Findings August 5, 2010 M10198-LS3 Bottom Findings July 30, 2010.

TEST PERFORMED: The tests on the exchanger parts included visual examination, chemical analysis via Vacuum Spectrometry and LECO carbon, macro and micro-hardness measurements, wall thickness measurements, liquid penetrant inspection (by others), and photomicroscopy. The details of the apparatus utilized and the test procedures are given in Table 1 and Attachment 2.

TEST RESULTS: The heat exchanger weld seams had been previous labeled as shown in Figure 1 and the same labeling was used for this report. The pieces labeled part 16-1 and 16-2 (LS2-01/CS3-01) containing the field UT indication T2 shown in Figure 1 and 2, was received at BETA Lab for testing. These were given two part numbers because Halvorsen was requested to cut the piece in half for ease of handling and cutting.

The ID surface of part 16-1 and 2 were magnetic particle inspected (by others, see attachment 3) and no reportable indications were found.

Three locations were selected, by others, for metallurgical mounting. The locations for the samples removal and the photos of the etched mounts are shown in Figure 3. The mounts were examined in the un-etched and etched conditions and photomicrographs were taken as selected by others. The photomicrographs are shown in Figures 4-23.

Samples of the can 2 and 3, previously removed for a previous report, and the ID and OD crowns of CS3 and LS2 were obtained and chemically analyzed. The results of those chemical analyses are detailed in Table 2.

Rockwell hardness testing, previously performed for a previous report, was performed at approximately the mid wall on transverse section for can 2 and 3 and the results are reported in Table 3.

Additionally micro-hardness measurements in the 500gm Vickers (HV_{500}) scale were performed, as directed, on some of the mounts. The locations where the traverses were performed are shown in Figure 24 and the data is presented in Table 4 with a summary of the range of micro-hardness for each zone in Table 5



PART: 6600-E HEAT EXCHANGER LS2-CS3 TEE INDICATIONS PART 16-1 TESORO REFINING AND MARKETING COMPANY ANACORTES REFINERY 10200 W. MARCH POINT ROAD T91WA4428 ANACORTES, WA 98221 CUSTOMER P.O. NO.: 4501667904

DATE: AUGUST 13, 2010

PAGE 3 OF 45

LABORATORY REPORT- LS2-CS3 TEE INDICATIONS FINDINGS

TABLE 1 TESTS PERFORMED

(See Attachment 2 for Test/Equipment Specifications)

Тезт	METHOD OR INSTRUMENT	PERFORMED BY	LOCATION, DATE	RESULTS LOCATION
VISUAL EXAMINATION	LECO SZH STEREO MACROSCOPE OR PORTRAIT CAMERA	J. BLOUGH	Halvorsen & BETA, various	TEST RESULTS
CHEMICAL ANALYSIS	THERMO ARL-3460 OE SPECTROMETER	M. TASCAR	BETA, 6/25/ & 8/11/2010	TABLE 2
Carbon Analysis	Leco Carbon/Sulfur Determination CS-444	M. Belviso	BETA, 7/26/2010 & later	Table 2
Rockwell Hardness	Wilson Rockwell 524THardness Tester	M, Tascar	BETA, 7/26/10	Table 3
KNOOP/VICKERS, SEMI-MACRO VICKERS	INSTRON TUKON 2100B HARDNESS TESTER, MODEL T2100BR1942	M. TASCAR	BETA, 7/24/2010	TABLES 4 & 5
OPTICAL METALLOGRAPHY	LECO PMG-3 OPTICAL MICROSCOPE	J. BLOUGH	BETA, VARIOUS	FIGURES 4-23
MAGNETIC PARTICLE TESTING	FLUORESCENT	TEAM INDUSTRIAL SERVICE ,MICHAEL BUCKLEY	BETA, 6-15- 2010	Attachment 3



PART: 6600-E HEAT EXCHANGER LS2-CS3 TEE INDICATIONS PART 16-1 TESORO REFINING AND MARKETING COMPANY ANACORTES REFINERY 10200 W. MARCH POINT ROAD T91WA4428 ANACORTES, WA 98221 CUSTOMER P.O. NO.: 4501667904

DATE: AUGUST 13, 2010

PAGE 4 OF 45

LABORATORY REPORT- LS2-CS3 TEE INDICATIONS FINDINGS

TABLE 2 CHEMICAL ANALYSIS FOR BASE METAL AND WELD DEPOSITS

SAMPLE IDENTIFICATION	CHEMICAL COMPOSITION, WT. %											
	С	SI	Р	S	MN	Ni	CR	Мо	V	Cu	Co	AL
14-3 CAN 2	0.259	0.23	0.008	0.019	0.59	0.12	0.12	0.02	<0.001	0.18	0.01	0.01
14-3 CAN 3	0.260	0.23	0.008	0.021	0.60	0.12	0.13	0.02	<0.001	0.18	0.01	0.01
SA- 515 GRADE 70	0.31	0.13- 0.45	0.035 MAX	0.035 MAX	1.30 мах	NS	NS	NS	NS	NS	NS	NS
14-CS3 OD CROWN	0.08	0.57	0.011	0.018	1.14	0.05	80.0	0.01	0.002	0.15	0.01	0.005
14-CS3 ID WELD SURFACE	0.09	0.64	0.017	0.022	1.31	0.05	0.09	0.01	0.002	0.24	0.01	0.005
16-1 LS2 ID SURFACE	0.13▲	0.54	0.011	0.018	1.15	0.05	0.07	0.01	0.002	0.14	0.01	0.010
16-1 LS2 OD CROWN	0.09▲	0.49	0.011	0.021	1.12	0.07	0.08	0.02	0.001	0.04	0.01	0.005
SFA 5.1 (E7016, E7018)*	NS	0.75 MAX	NS	NS	1.60 мах	0.30 MAX	0.20 MAX	0.30 MAX	0.08 MAX	NS	NS	NS
SFA 5.17 (EM11K)	0.07- 0.15	0.65- 0.85	0.030	0.025	1.00- 1.50	NS	NS	NS	NS	0.35	NS	NS
SFA 5.17 (EL12)	0.04- 0.14	0.10 MAX	0.030 MAX	0.030 MAX	0.25- 0.60	NS	NS	NS	NS	0.35	NS	NS
SFA 5.17 (EM12K)	0.05- 0.15	0.10- 0.35	0.030 MAX	0.030 MAX	0.80- 1.25	NS	NS	NS	NS	0.35	NS	NS

NOTES: NS = NOT SPECIFIED, ND = NOT DETECTED

▲ PRELIMINARY CARBON BY OPTICAL EMISSION SPECTROMETRY WITH LECO CARBON PRESENTLY BEING PERFORMED

NO ALLOYS OR WELD WIRE GRADES WERE SPECIFIED SO TYPICAL ARE PRESENTED

* TOTAL OF MN+NI+CR+MO+V = 1.75 MAX

SA-515 Specification for Pressure Vessel Plates, Carbon Steel, For Intermediate-And Higher-Temperature Service – July 2003 Addendum

SFA 5.1 SPECIFICATION FOR CARBON STEEL ELECTRODES FOR SHIELD METAL ARC WELDING-JULY 2003 ADDENDUM

SFA 5.17 SPECIFICATION FOR CARBON STEEL ELECTRODES AND FLUXES FOR SUBMERGED ARC WELDING- JULY 2003 ADDENDUM

TABLE 3 ROCKWELL (HRB) HARDNESS MEASUREMENTS ON PLATE CROSS SECTION

SAMPLE	Hardness				
IDENTIFICATION	MINIMUM MAXIMUM AVERAGE NUMBER OF INDENTATION				
14 CAN 2	82.3	83.5	83.1	7	
14 CAN 3	82.5	83.7	83.1	7	



PART: 6600-E HEAT EXCHANGER LS2-CS3 TEE INDICATIONS PART 16-1 TESORO REFINING AND MARKETING COMPANY ANACORTES REFINERY 10200 W. MARCH POINT ROAD T91WA4428 ANACORTES, WA 98221 CUSTOMER P.O. NO.: 4501667904

DATE: AUGUST 13, 2010

PAGE 5 OF 45

LABORATORY REPORT- LS2-CS3 TEE INDICATIONS FINDINGS TABLE 4 MICRO-HARDNESS MEASUREMENTS MOUNT T2L LS2 VICKERS 500Gm (HV₅₀₀)

T2L OD Line HV	Location	T2L Cusp Line HV	Locations	T2L ID Line HV	Locations
178	BM	167	BM	173	BM
177	BM	167	BM 184		BM
178	BM	184	BM	167	BM
165	BM	165	BM	175	BM
193	HAZ FG	183	HAZ FG	180	HAZ FG
197	HAZ FG	182	HAZ FG	180	HAZ FG
189	HAZ FG	183	HAZ FG	187	HAZ FG
207	HAZ FG			181	HAZ FG
219	HAZ CG			192	HAZ Finer FG
229	HAZ CG			185	HAZ Finer FG
218	HAZ CG			186	HAZ Finer FG
217	HAZ CG			192	HAZ Finer FG
183	Weld	175	Weld	172	Weld
172	Weld	169	Weld	171	Weld
196	Weld	162	Weld	166	Weld
183	Weld	168	Weld	161	Weld
172	Weld	176	Weld		
181	Weld	170	Weld		
225	HAZ CG	182	HAZ FG	190	HAZ Finer FG
226	HAZ CG	180	HAZ FG	197	HAZ Finer FG
218	HAZ CG	175	HAZ FG	191	HAZ Finer FG
242	HAZ CG	178	HAZ FG	195	HAZ Finer FG
201	HAZ FG			182	HAZ FG
200	HAZ FG			185	HAZ FG
198	HAZ FG			186	HAZ FG
205	HAZ FG			189	HAZ FG
177	BM	172	BM	181	BM
178	BM	178	BM	186	BM
173	BM	179	BM	173	BM
163	BM	191	BM		
Notes:	BM = Base Metal,	HAZ = He	at Affected Zone,	CG = coarse grain,	FG = fine grain



PART: 6600-E HEAT EXCHANGER LS2-CS3 TEE INDICATIONS PART 16-1 TESORO REFINING AND MARKETING COMPANY ANACORTES REFINERY 10200 W. MARCH POINT ROAD T91WA4428 ANACORTES, WA 98221 CUSTOMER P.O. NO.: 4501667904

DATE: AUGUST 13, 2010

PAGE 6 OF 45

LABORATORY REPORT- LS2-CS3 TEE INDICATIONS FINDINGS

TABLE 5

SUMMARY OF MICRO-HARDNESS MEASUREMENTS FROM TABLE 4 VICKERS 500Gm (HV₅₀₀)

	T2L
Base Metal Can 2	163-191
HAZ Can 2 one side	180-229
HAZ Can 2 other side	175-226
Weld Metal	161-196
Notes:	
HAZ = heat Affected Zone	
NA = not applicable	

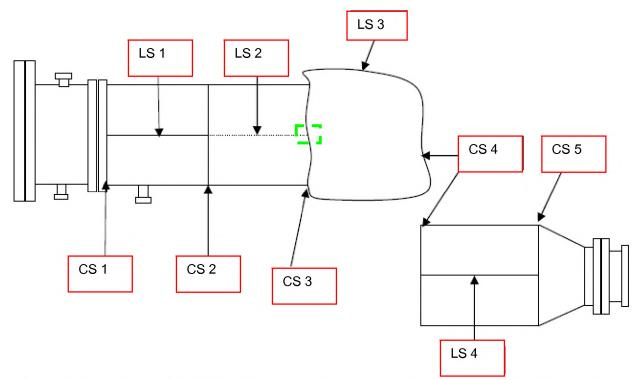


PART: 6600-E HEAT EXCHANGER LS2-CS3 TEE INDICATIONS PART 16-1 TESORO REFINING AND MARKETING COMPANY ANACORTES REFINERY 10200 W. MARCH POINT ROAD T91WA4428 ANACORTES, WA 98221 CUSTOMER P.O. NO.: 4501667904


DATE: AUGUST 13, 2010

PAGE 7 OF 45

LABORATORY REPORT- LS2-CS3 TEE INDICATIONS FINDINGS



Sketch of main heat exchanger Cans 1-3 and separated back head Can 4- green dotted line is item for this report which is on the opposite side of the exchanger from the leak



Note T-2 UT indication at CS3 and LS2 TEE

FIGURE 1 Un-packaged 6600E heat exchanger with area marking for removal in two pieces



PART: 6600-E HEAT EXCHANGER LS2-CS3 TEE INDICATIONS PART 16-1 TESORO REFINING AND MARKETING COMPANY ANACORTES REFINERY 10200 W. MARCH POINT ROAD T91WA4428 ANACORTES, WA 98221 CUSTOMER P.O. NO.: 4501667904

DATE: AUGUST 13, 2010

PAGE 8 OF 45

LABORATORY REPORT- LS2-CS3 TEE INDICATIONS FINDINGS





Part 16-1 cut out ready for shipment



Part 16-2 cut out ready for shipment

Area in shell wall where the samples above were removed FIGURE 2 Samples cut out at Halvorsen

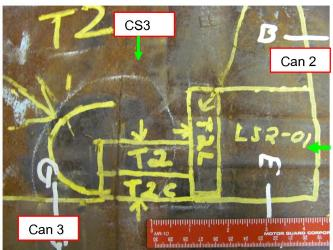


PART: 6600-E HEAT EXCHANGER LS2-CS3 TEE INDICATIONS PART 16-1 TESORO REFINING AND MARKETING COMPANY ANACORTES REFINERY 10200 W. MARCH POINT ROAD T91WA4428 ANACORTES, WA 98221 CUSTOMER P.O. NO.: 4501667904


DATE: AUGUST 13, 2010

PAGE 9 OF 45


LABORATORY REPORT- LS2-CS3 TEE INDICATIONS FINDINGS



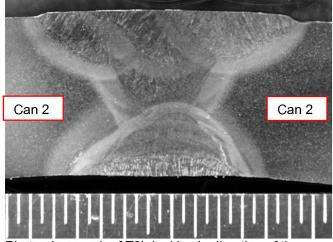
Part 16-1 with locations for three mounts at welds looking in the direction of the arrows



Photomicrograph of T2C looking in direction of the arrow-ID on bottom, scale mark is 1/16 inch, artifact in center of weld



Photomicrograph of T2 looking in direction of the arrow ID on bottom, scale mark is 1/16 inch



Photomicrograph of T2L looking in direction of the arrow-ID on bottom, scale mark is 1/16 inch

FIGURE 3 Photomicrographs of the mounts for T-2, T2C and T-2L looking at the UT indications for T2 and T2L – ID on the bottom of each mount




Detail of above

PART: 6600-E HEAT EXCHANGER LS2-CS3 TEE INDICATIONS PART 16-1 TESORO REFINING AND MARKETING COMPANY ANACORTES REFINERY 10200 W. MARCH POINT ROAD T91WA4428 ANACORTES, WA 98221 CUSTOMER P.O. NO.: 4501667904

DATE: AUGUST 13, 2010

PAGE 10 OF 45

LABORATORY REPORT- LS2-CS3 TEE INDICATIONS FINDINGS



Detail of above FIGURE 4 Photomicrographs of Mount T2 at ID on Can 3 side



PART: 6600-E HEAT EXCHANGER LS2-CS3 TEE INDICATIONS PART 16-1 TESORO REFINING AND MARKETING COMPANY ANACORTES REFINERY 10200 W. MARCH POINT ROAD T91WA4428 ANACORTES, WA 98221 CUSTOMER P.O. NO.: 4501667904

DATE: AUGUST 13, 2010

PAGE 11 OF 45

LABORATORY REPORT- LS2-CS3 TEE INDICATIONS FINDINGS

