

## U.S. CHEMICAL SAFETY AND HAZARD INVESTIGATION BOARD

## **INVESTIGATION REPORT**

# CHEMICAL MANUFACTURING INCIDENT (9 INJURED)



Morton International, Inc. Paterson, NJ April 8, 1998

### **KEY ISSUES:**

- INTERNAL HAZARD COMMUNICATION
   AND PROCESS SAFETY INFORMATION
- REACTIVE HAZARD MANAGEMENT
- PROCESS SAFETY MANAGEMENT

Report No. 1998-06-I-NJ

### **ABSTRACT**

This report explains the explosion and fire that occurred on April 8, 1998, at the Morton International, Inc. (now Rohm & Haas) plant in Paterson, New Jersey. The explosion and fire were the consequence of a runaway reaction, which over-pressured a 2000-gallon capacity chemical reactor vessel and released flammable material that ignited. Nine employees were injured, including two seriously, and potentially hazardous materials were released into the community. The key safety issue covered in this report was reactive chemical process safety management. Recommendations concerning this issue were made to Morton International, Inc. (a wholly owned subsidiary of Rohm & Haas Company); Morton International, Inc.'s Paterson, New Jersey Plant; the Occupational Safety and Health Administration (OSHA); the Environmental Protection Agency (EPA); the American Chemical Council; the Center for Chemical Process Safety (CCPS); the Paper, Allied-Industrial, Chemical & Energy Workers International Union (PACE); and the Synthetic Organic Chemical Manufacturer's Association (SOCMA).

The U.S. Chemical Safety and Hazard Investigation Board (CSB) is an independent federal agency whose mission is to ensure the safety of workers and the public by preventing or minimizing the effects of chemical accidents. The CSB is a scientific investigatory organization; it is not an enforcement or regulatory body. Established by the Clean Air Act Amendments of 1990, the CSB is responsible for determining the root and contributing causes of incidents, issuing safety recommendations, studying chemical safety issues, and evaluating the effectiveness of other government agencies involved with chemical safety. No part of the conclusions, findings, or recommendations of the CSB relating to any chemical incident may be admitted as evidence or used in any action or suit for damages arising out of any matter mentioned in an investigation report. *See* 42 U.S.C. § 7412(r)(6)(G). The CSB makes public its actions and decisions through investigation reports, summary reports, safety studies, safety recommendations, special technical publications, and statistical reviews. More information about the CSB may be found on the World Wide Web at http://www.chemsafety.gov.

Information about CSB publications may be obtained by contacting:

U.S. Chemical Safety and Hazard Investigation Board Office of External Relations 2175 K Street, N.W., Suite 400 Washington, DC 20037 (202) 261-7600

CSB publications may be purchased from:

National Technical Information Service 5285 Port Royal Road Springfield, VA 22161 (703) 487-4600

For this report, refer to NTIS number PB2000-107721

Salus Populi Est Lex Suprema People's Safety Is the Highest Law

## **TABLE OF CONTENTS**

EXECUTIVE SUMMARY	1
ES.1 INTRODUCTIONES.2 INCIDENT	
ES.3 KEY FINDINGS	
ES.4 RECOMMENDATIONS	
1.0 INTRODUCTION	
1.1 BACKGROUND	11
1.2 INVESTIGATION PROCESS	
1.3 PLANT FACILITIES	
1.4 LAYOUT AND COMPONENTS	14
1.4.1 Kettle Description	14
1.4.2 Kettle System	15
2.0 DESCRIPTION OF THE INCIDENT	18
2.1 INCIDENT EVENTS	18
2.2 EMERGENCY RESPONSE	26
2.3 OFF-SITE IMPACTS	
2.4 PROPERTY DAMAGE	28
3.0 ANALYSIS OF PROCESS CHEMISTRY	29
3.1 REACTIVE CHEMICAL ANALYSIS	
3.2 TESTS OF RAW MATERIALS	33
4.0 ANALYSIS OF PROCESS DEVELOPMENT PROGRAM	34
5.0 ANALYSIS OF PROCESS SAFETY MANAGEMENT PROGRAM	I38
5.1 PROCESS SAFETY INFORMATION	38
5.2 PROCESS HAZARD ANALYSIS	40
5.3 INVESTIGATION OF PROBLEMS WITH PREVIOUS BATCHES	
5.4 MANAGEMENT OF CHANGE	
5.5 OPERATING PROCEDURES AND TRAINING	46
6.0 REGULATORY OVERSIGHT ANALYSIS	49
6.1 REGULATORY COVERAGE	49
6.2 MORTON PSM PROGRAM	
6.3 GOOD PRACTICE GUIDELINES	
6.4 RECENT CATASTROPHIC REACTIVE CHEMICAL INCIDENTS	53
7.0 ROOT AND CONTRIBUTING CAUSES	56
7.1 ROOT CAUSES	56
7.2 CONTRIBUTING CAUSES	57
9 0 DECOMMENDATIONS	50

ENCES	62
A: INCIDENT TIMELINE	63
B: DEVELOPMENT TIMELINE	69
C: ROOT CAUSE ANALYSIS DIAGRAM	70
D: MATERIAL SAFETY DATA SHEETS	71
OF FIGURES	
AERIAL VIEW OF THE PATERSON PLANT	11
PLOT PLAN	13
ANNOTATED RENDERING OF A CHEMICAL REACTOR HEAD SIMILAR TO KETTLE SEVEN .	15
SIMPLIFIED PROCESS FLOW DIAGRAM	16
TEMPERATURE CHART AND DIGITAL DISPLAY	17
MANWAY HATCH IN PLACE	19
CONDENSER AND VENT PIPING	20
GLASS SECTION OF 8-INCH LINE TO CONDENSER	22
RUPTURE DISK ASSEMBLY RECOVERED FROM K-7 AFTER THE INCIDENT	23
EXTRUDED HEAD GASKET	24
RECOVERED INSPECTION MANWAY COVER	24
POST-ACCIDENT PHOTO OF THE KETTLE	25
BUILDING 11'S BLOWOUT PANELS AND WINDOW FRAMES	28
HEAT GENERATION VERSUS HEAT REMOVAL RATE	31
	A: INCIDENT TIMELINE

## **EXECUTIVE SUMMARY**

### **ES.1 INTRODUCTION**

On Wednesday, April 8, 1998, at 8:18 pm, an explosion and fire occurred during the production of Automate Yellow 96 Dye at the Morton International, Inc. (now Rohm & Haas¹) Plant (the plant) in Paterson, New Jersey. The explosion and fire were the consequence of a runaway reaction, which over-pressured a 2000-gallon capacity chemical reactor vessel (or kettle) and released flammable material that ignited. Because of the serious nature of the incident, including injuries to nine employees, the release of potentially hazardous materials into the community, and extensive damage to the plant, the U.S. Chemical Safety and Hazard Investigation Board (CSB) initiated an incident investigation. The purpose of the investigation was to identify the root causes of the incident and make recommendations to prevent similar incidents.

### **ES.2 INCIDENT**

The Paterson plant manufactures a series of dye products. Yellow 96 Dye was produced by the mixing and reaction of two chemicals, *ortho*-nitrochlorobenzene (*o*-NCB) and 2-ethylhexylamine (2-EHA). The dye was used to tint petroleum fuel products.

The investigation team determined that the reaction accelerated beyond the heat-removal capability of the kettle. The resulting high temperature led to a secondary runaway

<sup>&</sup>lt;sup>1</sup> In February 1999, Rohm and Haas Company, of Philadelphia, PA, purchased Morton International. Morton is currently a wholly owned subsidiary of Rohm and Haas.

decomposition reaction causing an explosion, which blew the hatch off the kettle and allowed the release of the kettle contents. The initial runaway reaction was most likely caused by a combination of the following factors: (1) the reaction was started at a temperature higher than normal, (2) the steam used to initiate the reaction was left on for too long, and (3) the use of cooling water to control the reaction rate was not initiated soon enough.

The explosion ejected flammable vapors from the kettle into the second floor of the production building. The explosion and flash fires inside the building injured nine workers. The flashing eruption of chemicals broke through the building roof, ignited and formed a large fireball above the building, and spattered the adjacent neighborhood with a yellow-brown mixture of compounds that included Yellow 96 Dye and *o*-NCB.

Workers' injuries included burns, contusions, and twisted joints. Two employees were badly burned and required extended hospitalization. All of the employees were able, some with assistance, to escape the site of the explosion.

### **ES.3 KEY FINDINGS**

- 1. Morton's initial research and development for the Yellow 96 process identified the existence and described the two exothermic chemical reactions<sup>2</sup> that can occur when the chemicals used to produce Yellow 96 are mixed and heated:
  - The desired exothermic reaction, to form Yellow 96, which is initiated at an onset temperature<sup>3</sup> of 38°C (100°F) and begins to proceed rapidly at a temperature of approximately 75°C (167°F), and

<sup>&</sup>lt;sup>2</sup> An exothermic reaction, or "exotherm," generates heat as a by-product of a chemical reaction. Since reactions usually proceed faster at higher temperatures, the heat generated is typically removed from the reacting mixture by a medium such as cooling water, to allow the reaction to proceed at the desired constant temperature.

<sup>&</sup>lt;sup>3</sup> The onset temperature of a reaction is the lowest temperature at which exothermic activity is observed.

- the undesired, exothermic reaction that results from the thermal decomposition<sup>4</sup> of the Yellow 96 product, which is initiated at an onset temperature 195°C (383°F).
- 2. The Paterson facility was not aware of the decomposition reaction. The Process Safety Information (PSI) package, which was used at the Paterson plant to design the Yellow 96 production process in 1990 and which served as the basis for a Process Hazard Analysis (PHA) conducted in 1995, noted the desired exothermic reaction, but did not include information on the decomposition reaction.
- 3. Neither *o*-NCB nor 2-EHA, individually, demonstrates exothermic activity at the normal Yellow 96 process temperatures.
- 4. Two discrepancies in Morton's Material Safety Data Sheet (MSDS) for the Yellow 96 product were identified:
  - The National Fire Protection Association (NFPA) Reactivity Rating was listed as 0 (on a 0 to 4 scale, with 4 being the most reactive). The CSB determined that the proper reactivity rating for Yellow 96 is 1.
  - The Yellow 96 boiling point was listed as 100°C. The CSB determined that the boiling point was approximately 330°C, or greater than the decomposition temperature.
- 5. Morton did not follow up on two recommendations made by its researchers in 1989: (1) to conduct additional reactive chemical laboratory tests to determine "the rate of reaction under the worst reaction conditions ... the rate of decomposition of the finished product ... [and] pressure rise data which could be used to size emergency venting equipment ..." and, (2) to install specific control and safety devices on the Yellow 96 production vessels such as an emergency shutdown system.

<sup>&</sup>lt;sup>4</sup> A thermal decomposition reaction occurs when a chemical breaks up into smaller molecules during exposure to an elevated temperature for a sufficient period of time. The liberation of large amounts of heat and generation of high pressure may accompany decomposition reactions.

- 6. In scaling up the process from the laboratory phase to production-scale, Morton revised the process from a semi-batch process, in which the *o*-NCB was added in incremental stages to the full amount of 2-EHA already in the reactor, to a batch process, in which the entire quantities of the reactants were added to the reactor at the outset, and staged heating was then applied. Morton did not take into account that this change resulted in a potentially more thermally hazardous operation.<sup>5</sup> The heat output from a semi-batch process is easier to control than is that from a batch process. In the batch process, heating the entire mass of reactants at the start of the reaction increases the likelihood of exceeding the heat removal capacity of a kettle.
- 7. The kettle was not equipped with safety equipment, such as a quench or reactor dump system, to shut down the process in case of a runaway reaction emergency. Also, pressure relief devices (rupture disks) were too small to safely vent the kettle in case of a runaway reaction.
- 8. The operators controlled process temperature manually by opening and closing steam and cooling water valves. Operating procedures, however, required that the process run at temperatures (150 to 153°C) that were near the temperature at which the reaction could become uncontrollable (195°C). Thus, normal variations in the operators' responses to the batch temperature or delays in adjusting valves could result in overheating or undercooling, with the result that the heat generated by the reaction would exceed the cooling capacity of the kettle. In several previous instances, the operators documented on the process batch sheets that the process temperature rose at a faster-than-expected rate and exceeded the upper limit specified in the operating procedures in spite of the operators' efforts. The temperature of these batches eventually returned to the operating limits. Management did not investigate the causes of these events.
- 9. In 1996, Morton transferred the Yellow 96 process from 1000-gallon to 2000-gallon kettles and increased the amount of raw materials used per batch by approximately 9 percent

<sup>&</sup>lt;sup>5</sup> While this change minimized the potential for toxic effects due to employee exposure to *o*-NCB, it also resulted in a more thermally hazardous operation.

- without using their existing Management of Change procedures. Morton did not assess the effects of these changes. While 20 percent of the 25 batches of Yellow 96 made before these changes exhibited temperature excursions, half of the 6 batches made after the changes had temperature excursions.
- 10. The Occupational Safety and Health Administration (OSHA) Process Safety Management (PSM) standard did not cover the Yellow 96 process. Morton covered the process under its internal PSM program, which was applied to OSHA-regulated processes and certain other processes. The CSB did not find that lack of OSHA PSM coverage directly contributed to causing the incident. The Yellow 96 process would not have been covered by the Environmental Protection Agency's (EPA) Risk Management Program rule, which went into effect in June 1999.
- 11. The OSHA PSM standard covers only a limited number of reactive chemicals. EPA's Risk Management Program rule does not cover reactive chemicals as a class. These standards provide only minimum requirements for process safety management and provide little guidance on reactive chemical process safety management issues, such as the use of chemical screening techniques, and the proper design of pressure relief, emergency cooling, and safety interlock systems.
- 12. Morton's PSM program did not require adherence to a number of industry good practice guidelines for the safe management of reactive chemical processes such as those published by the Center for Chemical Process Safety or Lees's *Loss Prevention in the Process Industries*.
- 13. Morton also did not effectively implement the requirements of its internal PSM program. The PHA conducted for the process and the operating procedures (batch sheets) did not address the consequences of potential deviations such as excessive heating, a runaway reaction, or the inability to provide enough cooling to maintain temperatures in a safe operating range. Batch sheets did not list the actions operators should take to correct or avoid deviations. Operators' reports of significant deviations in controlling batch temperature were not acted on by management.

### **Root Causes**

1. Neither the preliminary hazard assessment conducted by Morton in Paterson during the design phase in 1990 nor the process hazard analysis conducted in 1995 addressed the reactive hazards of the Yellow 96 process.

Not addressing these hazards resulted in the following design, operational, and training deficiencies:

- The kettle cooling system could not safely control the exothermic Yellow 96 synthesis reaction.
- The kettle was not equipped with safety equipment, such as a quench system or a reactor dump system, to stop the process to avoid a runaway reaction.
- Rupture disks were too small to safely vent high pressure in the kettle in the event of either of the two foreseeable runaway reactions.
- Morton converted its Yellow 96 production from a staged, incremental addition (semi-batch) process to a staged heating (batch) process without assessing the possible hazards of this change, e.g., the increased difficulty of controlling heat output.
- Operating procedures did not cover the safety consequences of deviations from normal operating limits, such as runaway reactions, or specify steps to be taken to avoid or recover from such deviations.
- Training did not address the possibility of a runaway reaction and how operators should respond to avoid injury if a runaway reaction could not be controlled.
- 2. Process safety information provided to plant operations personnel and the process hazard analysis team did not warn them of the potential for a dangerous runaway chemical reaction.

Morton internal memoranda had documented that the desired reaction to form Yellow 96 from *o*-NCB and 2-EHA was exothermic and that Yellow 96 would begin to decompose rapidly (runaway) at temperatures close to the upper operating temperature. Morton researchers also had identified several situations, such as loss of cooling, which might give rise to temperatures capable of causing violent decompositions. Although information on the reactive hazards was contained in plant files, operators and supervisors were unaware that a dangerous decomposition reaction was possible.

### **Contributing Causes**

### 1. The hazards of previous operational deviations were not evaluated.

Management did not investigate evidence in numerous completed batch sheets and temperature charts of high temperature excursions beyond the normal operating range. Investigation of these incidents likely would have provided an opportunity to uncover the process's reactive hazards and correct design and other problems.

# 2. Morton did not follow their Management of Change procedures to review changes made in reaction kettle and batch size.

Morton changed the Yellow 96 processing equipment from 1000-gallon to 2000-gallon kettles and also increased the batch size by 9 percent in 1996. Morton did not follow its Management of Change procedures and did not review the changes for possible safety consequences. A Management of Change review likely would have provided another opportunity for Morton to uncover the process's reactive hazards and correct design problems. The review likely would have also revealed that the changes made resulted in a decrease of 10 percent in the heat transfer area per gallon of reactants. Half of the batches made after this change exhibited temperature excursions versus 20 percent in the batches made before the change.

### **ES.4 RECOMMENDATIONS**

### Morton International, Inc. (a wholly owned subsidiary of Rohm and Haas Company)

Establish a program that ensures reactive chemical process safety information and operating experience are collected and shared with all relevant units of the company.

### Morton International, Inc.'s Paterson, New Jersey Plant

- 1. Revalidate PHAs for all reactive chemical processes in light of the findings of the CSB report and upgrade, as needed, equipment, operating procedures, and training.
- 2. Evaluate pressure relief requirements for all reaction vessels using appropriate technology, such as the Design Institute for Emergency Relief Systems (DIERS)<sup>6</sup> method and test apparatus and upgrade equipment as needed.
- 3. Evaluate the need for and install, as necessary, devices, such as alarms, added safety instrumentation, and quench or reactor dump systems to safely manage reactive chemical process hazards.
- 4. Revise operating procedures and training for reactive chemical processes as needed, to include descriptions of the possible consequences of deviations from normal operational limits and steps that should be taken to correct these deviations, including emergency response actions.
- 5. Implement a program to ensure that deviations from normal operational limits for reactive chemical processes that could have resulted in significant incidents are documented and investigated and necessary safety improvements are implemented.

<sup>&</sup>lt;sup>6</sup> DIERS is a consortium of companies, formed in 1976 by the American Institute of Chemical Engineers, to develop methods for the design of emergency relief systems to handle runaway reactions. The DIERS group has developed computer programs and a bench-scale test apparatus for assessing the venting requirements of runaway reactions and two-phase flow.

6. Revise the Yellow 96 Material Safety Data Sheet (MSDS) to show the proper boiling point and NFPA reactivity rating. Communicate the MSDS changes to current and past customers (who may retain inventories of these products).

## Occupational Safety and Health Administration (OSHA) and Environmental Protection Agency (EPA)

- 1. Issue joint guidelines on good practices for handling reactive chemical process hazards. Ensure that these guidelines, at a minimum, address the following issues:
  - The evaluation of reactive hazards and the consequences of reasonably foreseeable and worst-case deviations from normal operations.
  - The importance of reporting and investigating deviations from normal operations.
  - The determination of proper design for pressure relief capability, emergency cooling, process controls, alarms, and safety interlocks, as well as other good-practice design features for handling reactive substances.
  - The appropriate use of chemical screening techniques such as differential scanning calorimetry.
- 2. Participate in a hazard investigation of reactive chemical process safety conducted by the CSB. The objectives of the hazard investigation will include:
  - Determine the frequency and severity of reactive chemical incidents.
  - Examine how industry, OSHA, and EPA are currently addressing reactive chemical hazards. Determine the differences, if any, between large/medium/small companies with regard to reactive chemical policies, practices, in-house reactivity research, testing, and process engineering.
  - Analyze the effectiveness of industry and OSHA use of the National Fire Protection Association Reactivity Rating system for process safety management purposes.

• Develop recommendations for reducing the number and severity of reactive chemical incidents.

American Chemistry Council; Center for Chemical Process Safety (CCPS); Paper, Allied-Industrial, Chemical & Energy Workers International Union (PACE); Synthetic Organic Chemical Manufacturer's Association (SOCMA)

Communicate the findings of this report to your membership.

## 1.0 INTRODUCTION



Figure 1: Aerial View of the Paterson Plant

### 1.1 BACKGROUND

On Wednesday, April 8, 1998, at 8:18 pm, nine workers were injured in an explosion and fire at the Morton International, Inc. (now Rohm and Haas Company) plant in Paterson, New Jersey.<sup>7</sup> This incident was the result of a runaway chemical reaction during the production of Automate Yellow 96 Dye. Because of the serious nature of the incident, which caused the hospitalization of two employees, the release of chemicals into the community, and damage to the plant, the U.S. Chemical Safety and Hazard Investigation Board (CSB) sent a team to investigate the incident.

Morton International, Inc. is a major salt producer and maker of specialty chemicals for a variety of applications. Morton developed the Automate Yellow 96 Dye product in the 1980s.

<sup>&</sup>lt;sup>7</sup> Morton International, Inc. was purchased in the spring of 1999 as a wholly owned subsidiary of Rohm and Haas Company, which is a publicly held Fortune 500 company.

Combined with other dyes, Automate Yellow 96 produced bright green shades of tinting for fuels. Initial laboratory testing and pilot plant scale-up were conducted at Morton facilities in Hounslow, England in 1986–1989. During this development phase, Morton researchers observed exothermic activity and determined that batch temperature control was key to preventing the reaction from reaching runaway conditions. In 1988 and 1989, the Morton research groups in Paterson, New Jersey, and Ringwood, Illinois, developed a staged heating process for Yellow 96 and reported no temperature control problems during laboratory and pilot-scale work. The first production-scale batch of Yellow 96 was manufactured at Paterson on September 6, 1990.

### 1.2 Investigation Process

The CSB received and shared information with the Occupational Safety and Health Administration (OSHA), the Environmental Protection Agency (EPA), and local emergency response organizations. The CSB examined physical evidence from the incident, conducted interviews with Morton personnel, and reviewed relevant documents obtained from Morton.

The CSB was assisted in its initial field investigation work by contractors from the Department of Energy's Oak Ridge National Laboratory and the National Aeronautics and Space Administration's (NASA) White Sands Test Facility. Calorimetric testing of the Yellow 96 process and process materials was conducted for the CSB by both the White Sands Test Facility and Chilworth Technology, Inc.

\_

<sup>&</sup>lt;sup>8</sup> The field phase of the investigation was delayed by approximately 6 weeks due to problems between the CSB and Morton in obtaining proper credentials for the contract investigators. This delay did not affect the CSB's key findings or conclusions regarding the causes of the Morton incident.

### 1.3 PLANT FACILITIES

The Paterson facility is located in Passaic County, on a seven-acre site surrounded by other industrial establishments and residential homes. On-site support facilities include offices, laboratories, shops, lunchrooms, and locker rooms. The plant is bordered on the west by New Jersey Route 20 (McLean Blvd.) and on the east by the Passaic River (Figure 1).

The incident occurred in Building 11 (B-11), a three-floor building on the east end of the complex. A facility plot plan is provided in Figure 2. The plot plan identifies the location of each of the process buildings, the K-7 chemical reactor vessel used on April 8 to produce Yellow 96, and the hot box, which was used to preheat the *ortho*-nitrochlorobenzene (*o*-NCB) for use in the Yellow 96 process.

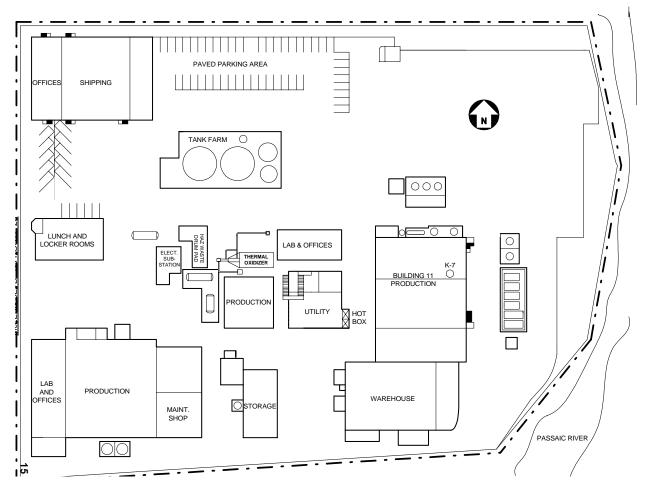


Figure 2: Plot Plan

Industrial dye products were manufactured at the plant via batch processing. Various raw materials were mixed in reaction vessels (kettles) and heat was applied to drive the reaction process. The resulting dyes were further processed after the reaction steps to remove residual chemicals and waste products. The final product was put into drums or transferred to product storage tanks to be shipped off-site or blended with other products to produce different colors as final products.

#### 1.4 LAYOUT AND COMPONENTS

### 1.4.1 Kettle Description

From 1990 to 1996, Morton produced Yellow 96 in 1000-gallon kettles. In September 1996, Morton switched production to 2000-gallon kettles to minimize color contamination between different dyes produced in the same kettles. Kettle number seven (K-7), which was involved in the incident, was one of the 2000-gallon kettles.

Kettle K-7 was designed and manufactured in 1962 (Figure 3 is a drawing of a kettle similar to K-7). The interior of the kettle was glass lined to prevent corrosion of the carbon steel shell and heads. The inside diameter of the kettle was 78 inches and the height was about 107 inches. The kettle heads were dished, with nominal thicknesses of 7/8 inch and 15/16 inch for the top and bottom heads, respectively. The nominal thickness of the shell was 15/16 inch. A heating and cooling jacket, or outer case, extended from the top head-to-shell weld downward to the middle of the bottom head and surrounded the outside of the kettle. The kettle had a Maximum Allowable Working Pressure<sup>9</sup> (MAWP) of 100 psig. The MAWP for the jacket was 90 psig. Kettle rupture disks were set at 10 psig.<sup>10</sup>

<sup>&</sup>lt;sup>9</sup> The Maximum Allowable Working Pressure (MAWP) is the maximum pressure at which a vessel is designed to operate safely. Typically, vessels are operated at pressures significantly below the MAWP to provide a margin of safety.

<sup>&</sup>lt;sup>10</sup> Rupture disks are emergency safety devices designed to open to relieve high pressure in vessels and protect equipment and personnel from catastrophic failure of the vessel.

Nozzles were located in the jacket and on the top head of the kettle to provide piping connections. The nozzle at the bottom of the vessel served as a drain. The most pronounced feature of the top head was a 30-inch-diameter bolted closure. A glass-coated, single-speed agitator was attached to the top surface of the bolted closure. The bolted closure contained a 14- by 18-inch elliptical manway secured by four C-type clamps.




Figure 3: Annotated Rendering of a Chemical Reactor Head Similar to Kettle Seven

Besides the agitator bolted closure, the chemical reactor's head had the following:

- (A) a 14- x 18-inch elliptical inspection manway,
- (B) a penetration for the thermocouple,
- (C) an 8-inch nozzle to the rupture disks and the 10-inch pressure manifold leading to the catch-all tank,
- (D) a connection for the liquid condensate return, from the liquid separator,
- (E) an acid feed line into the kettle,
- (F) a direct kettle vent line to the B-11 manifold that collected organic vapors and delivered them to the site's thermal oxidizer.
- (G) an 8-inch line to the condenser on the third floor of B-11. A raw material feed nozzle is located behind the 15-hp. electric agitator motor.

(http://www.pfaudler.com/gle/vessels.html)

The CSB determined that the kettle and jacket design, fabrication, inspection, hydro testing, and registration stamping met the requirements of the American Society of Mechanical Engineers, Section VIII, Boiler and Pressure Vessel Code.

### 1.4.2 Kettle System

The entire K-7 process system, with the exception of the thermal oxidizer and pressure-relief catch tank, was located inside Building 11. The kettle extended vertically from the ground level to the second floor. The operators had access to the kettle's top head and associated nozzles on the second floor where the raw materials were added. Valve handles and temperature readout and recording instruments were also located on the second floor.

Ground-level valve handles were modified to extend up through the second-story floor grating, allowing the operators to control

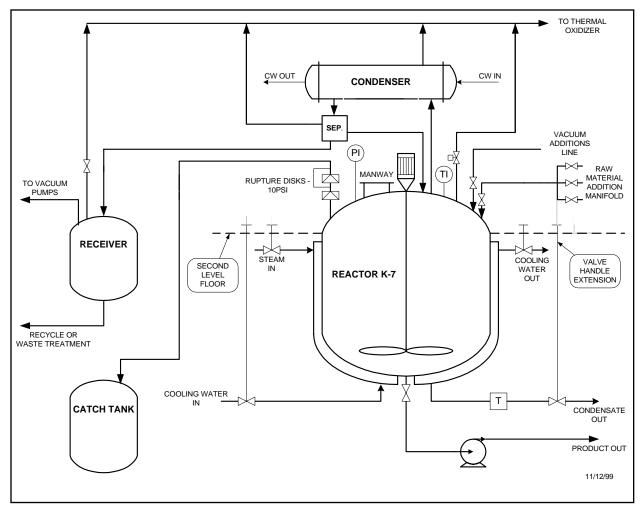


Figure 4: Simplified Process Flow Diagram

each valve manually from the second floor. The third floor housed the condenser and exhaust piping leading outside to the thermal oxidizer and pressure-relief catch tank.

Temperature in the vessel was controlled by adjusting the flow of cooling water and steam piped to the kettle's jacket with manually operated valves. The operators determined the degree to which these valves were opened based on their experience in running the process. The timing of switching from heating to cooling or vice versa was also based on the operators' experience. The cooling-water inlet was located at the bottom and the steam inlet was located at the top of the jacket. The water outlet was shared with the steam outlet at the top of the jacket. Steam that condensed during heating operations was drained from the bottom of the jacket and directed to the boiler condensate return. Figure 4 is a simplified flow diagram of the K-7 reactor system.

Reactor instrumentation provided measurements of reactor temperature, reactor pressure, and cooling water pressure. Reactor temperature was measured by one thermocouple<sup>11</sup> connected to two temperature readouts: a digital display and a circular recording chart. The recording chart could not record temperatures greater than 150°C, although the digital readout continued to display temperatures above 150°C (see Figure 5). The kettle was not equipped with temperature or pressure alarms and there were no automatic shutdown devices.



Figure 5: Temperature Chart and Digital Display

The round window in the aluminum box contained the temperature chart. The rectangular cutout above and to the left of the chart contained the digital temperature readout.

<sup>&</sup>lt;sup>11</sup> A thermocouple measures temperature. A thermocouple is composed of two dissimilar metals fused together; the junction between the two metals generates a voltage that is a function of temperature.

## 2.0 DESCRIPTION OF THE INCIDENT

### 2.1 INCIDENT EVENTS<sup>12</sup>

On April 8, 1998, the second work shift began at 4:00 pm. During this shift, Yellow 96 was scheduled to be prepared in K-7, a 2000-gallon jacketed kettle located at the east end of Building 11 (B-11). Plant batches of Yellow 96 had been numbered sequentially from the beginning of production in 1990 and this was to be batch #32. The supervisor assigned two chemical operators to the production and provided them with the batch sheets for Yellow 96.

Operators used batch sheets for step-by-step direction in performing the process. The batch sheets were written and approved by plant management, and supervision and operations personnel. The Yellow 96 batch sheet was nine pages long and had abbreviated safety data sheets (listing only the key health hazards and protective equipment) for the raw materials and products as well as a list of raw materials. The batch sheets outlined the procedures for each step in the process. Operators were required to record the time when each step began and ended, the temperature of the kettle contents, and their initials. Each batch was assigned a sequential lot number. The lead operator performing the process controlled the batch sheets throughout the production of Yellow 96. Upon completion of the batch, the operator returned the sheets to the supervisor along with the temperature recording charts generated during the batch.

Both operators involved in the incident had made Yellow 96 before. The lead operator had 31 years of plant experience and the assistant operator had more than 3 years of experience.

Before beginning batch 32, the operators inspected the kettle through the manway to ensure that it was clean. The lead operator recalled that the temperature of the kettle was approximately 20 to 30°C (68 to 86°F) during and after the inspection. Once the inspection was completed, the

 $<sup>^{12}</sup>$  This narrative can be followed on the Incident Timeline in Appendix A. It describes the actions taken by the operators working on the second floor operating deck of B-11 and the subsequent emergency response activities.

<sup>&</sup>lt;sup>13</sup> Complete Material Safety Data Sheets for Yellow 96, o-NCB, and 2-EHA may be found in Appendix C.




Figure 6: Manway Hatch in Place

As seen in this photograph of a similar kettle, four clamps hold the inspection manway hatch in place.

manway cover was closed and clamped onto the kettle using four C-type clamps (see Figure 6).

The first processing step was the addition of *ortho*-nitrochlorobenzene (*o*-NCB) to the kettle. Because *o*-NCB has a melting point of 32°C (89°F), the drums required for a batch were placed in a hot box for several days to be melted before use. The hot box was an enclosed room, with a steam heater, large enough to contain the drums (the hot box is shown in Figure 2, to the west of Building 11).

The operators prepared to transfer the *o*-NCB from the drums by ensuring that all kettle valves were closed, except for the vacuum valve, and the agitator was started. A vacuum was used to draw the *o*-NCB from the supply drum to the kettle through a combination of piping and flexible hose. This operation was repeated until all drums were empty. The transfer of the *o*-NCB was normal, taking approximately 30 minutes (until 5:15 pm) indicating that the vacuum was adequate and the *o*-NCB was well liquefied. Once the transfer of the *o*-NCB was completed, the temperature of the *o*-NCB inside the kettle was reported by the lead operator to be "60-something degrees, almost 70°C" (158°F), while the second operator recalled that it was "about 44°C." The U.S. Chemical Safety and Hazard Investigation Board (CSB) determined through interviews that the operators did not adjust the initial mix temperature to between 40 to 42°C (104 to 108°F) as required by the batch sheet. This temperature-reduction step would have reduced the initial rate of the reaction to produce Yellow 96.

The next processing step was the addition of the 2-ethylhexylamine (2-EHA). The operators readied the kettle by ensuring the vacuum valves and drain isolation valves to the kettle were closed. They opened the kettle vent to ensure there was no buildup of pressure when the 2-EHA




Figure 7: Condenser and Vent Piping

The system's vent to the atmosphere was through the top of the condensate collection end of the condenser.

was added. The operators left this vent valve open for the duration of the operation, allowing the process to be performed at atmospheric pressure (see Figure 7).

Next, the operators added 2-EHA to the kettle. The 2-EHA was pumped into the kettle from an underground storage tank through a meter that stopped the flow when the preset amount of 2-EHA had been pumped. The kettle agitator continued to operate during the 2-EHA addition. The transfer took approximately 25 minutes. After adding the 2-EHA, the operators left the building for dinner, returning at approximately 7:35 pm.

After the addition of the 2-EHA, which was at ambient temperature, the operators stated that the temperature of the mixture was approximately 44 to 48°C (111 to 118°F). Since the onset temperature for the reaction was 38°C, it is likely that the reaction to produce Yellow 96 was already occurring at a very low rate at this time.

2-EHA is a combustible material, with a flash point<sup>14</sup> of 52°C (126°F). *o*-NCB has a flash point of 127°C (261°F). Thus, both substances were above their flash points during a portion of the normal process and during the runaway incident.

The staged heating procedure used by Morton to produce Yellow 96 started with an initial heatup of the reaction mixture to 90°C, with gradual increases thereafter to 150 to 153°C. With


<sup>&</sup>lt;sup>14</sup> Flash point is the minimum temperature at which a liquid gives off sufficient vapor to form an ignitable mixture with air near the surface of the liquid.

both the *o*-NCB and the 2-EHA now in the kettle, the operators slowly raised the temperature to initiate the reaction by opening and closing valves to allow steam to enter the kettle jacket in short bursts, typically lasting several minutes. This processing step was designed to raise the temperature slowly. The expected reaction time for a batch was 6 to 8 hours.

At approximately 7:40 pm, the lead operator began to raise the temperature of the mixture by introducing steam to the kettle's jacket. The operating procedures stated that the heating process was necessary to start the exothermic reaction used to produce the dye. To introduce steam to the kettle's jacket, the operator opened the kettle jacket's steam-outlet and steam-inlet valves and watched for steam to appear at the steam blow-off line. The steam and cooling-water valves were grouped on opposite sides of the kettle and were operated by hand-wheels on extension rods to the valve bodies below the operating deck. Once the jacket was filled with steam, the steam-outlet valve was closed. The lead operator applied steam to the kettle for about 10 minutes, stopping when the jacket's pressure gauge read 5 to 10 psig. He repeated this step two more times, watching the digital temperature readout. As the temperature rose, he noticed that the rate of the kettle's temperature rise was unusually fast. He recalled that the temperature of the batch rose quickly from 70 to 80°C (158 to 176°F) and that the tenths decimal reading on the digital temperature indicator was "moving very fast." This rapid temperature rise began within the first 15 minutes after the start of heating. The typical heat-up rate during this phase of the process was 1–2 degrees per minute.

At approximately 8:05 pm, with the temperature at 100°C (212°F) and rising rapidly, the operators switched from heating the reactor to cooling by closing the jacket steam valves and opening the cooling water valves.

Three other experienced operators became aware of the problem and came to assist. They inquired if the cooling water was on, and at least one of them confirmed the valve positions. The lead operator re-verified the positioning of the valves to ensure that the cooling-water inlet and outlet valves were full open and that the steam-inlet and steam-condensate valves were closed. The operators stated in interviews that they had heard the sound of the cooling water flowing through the piping, another indicator they used to ensure cooling water flow. The CSB



The 8-inch line to the condenser had a glass section above the kettle head in which turbulent, refluxing vapor could be seen in Yellow 96 batch 32.

confirmed that the valves had been working properly.

Approximately 2 minutes passed. The operators called the supervisor to assist and he also verified that all valves were configured properly. The temperature chart recorder, which had a maximum reading of 150°C, was now off scale and of no use to the operators, but the digital gauge showed that the temperature continued to rise. The kettle began to vibrate and very turbulent vapor appeared in the glass section of pipe above the kettle leading to the condenser (Figure 8). This vapor was composed of 2-EHA and gases generated by the decomposition reaction.

The kettle's emergency relief system, consisting of two 6-inch rupture disks set to open at 10 psig, activated. The operators estimated that the temperature at the time the rupture disks vented was about 180 to 190°C (356 to 374°F). Figure 9 shows the recovered dual rupture disk assembly. The rupture disks were installed on the top of the kettle in a 6-inch

diameter line that vented into a 10-inch diameter manifold. This manifold dumped the vapor and liquid aerosol flow into a catch tank outside Building 11. A total of 100 gallons of various chemicals were recovered from this tank after the incident. However, without information on




Figure 9: Rupture Disk Assembly Recovered from K-7 after the Incident (both disks blown)

the contents of the tank before the incident, the CSB could not determine which materials were vented during the event.

The batch temperature continued to increase rapidly, passing the Yellow 96 decomposition onset temperature of 195°C (383°F). The kettle began to rumble and shake more violently. One operator noticed that material was being blown up from the kettle and into the condensate return separator, indicating that the boiling of 2-EHA and the generation of gases from the reactions had exceeded the capacity of the condenser. The condenser's tubes were flooded with liquid, and the system was trying to relieve its pressure by backward flow up the condensate return line and through the condenser vent.

At the point of the disk failure, an operator who was standing near the kettle reported that he saw the digital temperature reading increase from 190 to 260°C in less than 30 seconds. He then shouted to several other operators and started to run towards an exit. As he reached the top of the stairs located in the middle of the second floor, he heard additional sounds, including a gush of air, which he associated with the failure of the glass condensate return separator assembly. At ground level, he shouted a warning to three more workers who were unaware of the danger. They all ran toward an exit.

At almost the same time, the operator and supervisor still at the kettle reported in interviews that they observed the temperature on the digital temperature readout at about 200°C (392°F). They remained unaware that the batch temperature was above the decomposition temperature of the Yellow 96 product. At this point, the operator and supervisor ran toward the second-floor northeast exit. The reaction in the kettle was vibrating the second-floor steel decking and there was a very loud rumbling, which other workers on the site thought was the sound of a train passing.


At 8:18 pm, the pressure in the kettle blew the inspection manway off the vessel. The manway was found 15 feet from the kettle, and the heat and pressure extruded the head gasket of the

Extruded Head Gasket

**Figure 10: Extruded Head Gasket**This was a result of the heat and pressure that developed during the explosions.

vessel through the bolted connection of the 30-inch bolted closure with the top head of the kettle (Figures 10 and 11).

From the open vessel manway, a jet of hot reactants erupted, emptying the vessel. The ejected material penetrated the third floor and the roof. An aerosol mixture of gas and liquid shot above the roof and spattered the adjacent neighborhood with a yellow-brown mixture of compounds including Yellow 96 and



**Figure 11: Recovered Inspection Manway Cover**This photo shows the scars where the clamp tore away.




Figure 12: Post-accident Photo of the Kettle

The kettle is leaning against the east-west concrete block wall that divided the building. (The second floor grating is visible at the right edge of the photo.)

(The color balance of this photo has been altered in order to show detail in the dark shadows.)

*o*-NCB. This aerosol plume ignited forming a large fireball above the roof. The recoil from the expanding gases of the explosion twisted the kettle off its mounts. The kettle dropped 4 feet onto the ground level below and was found leaning against a cinder block wall. Figure 12 shows the final resting position of the vessel after the blasts and fire.

As the operator and supervisor reached the second-floor exit landing, the explosion blew them to the mid-level landing and flash fires spread throughout the building. The building's wall panels and windows were blown out by the blast, absorbing much of the explosion's energy and preventing greater damage. The lead operator and the supervisor were blown off the mid-level stair landing onto to the ground. They suffered second- and third-degree burns, requiring their hospitalization in intensive care for 5 days. Injuries to the other workers included first-, second-, and third-degree burns, contusions, abrasions, lacerations, and muscle strains.

### 2.2 EMERGENCY RESPONSE

The Paterson Fire Department (PFD) arrived at 8:24 pm. The Paterson fire chief assumed command of the fire-fighting effort and called for the Hazardous Materials (HazMat) team. Fire was visible burning through the roof of the building. Before the PFD began their attack, plant personnel assembled the necessary information on the location and materials involved in the fire and the Paterson fire chief determined whether the presence of water-reactive chemicals precluded the use of water to fight the fire.

Once determined safe, water was applied to the fire. The flames were suppressed in about 1 hour, but the PFD continued the water deluge to facilitate the HazMat Team's entry and initial survey at 9:44 pm. The HazMat Team conducted a primary and secondary search throughout the building, which indicated that all workers had escaped. The PFD team then entered the east end of the building on the second floor with a portable dry chemical fire-extinguishing unit to extinguish the remaining fires. The firewater was stopped as soon as possible to prevent washing contaminants into the Passaic River, which borders the plant's eastern side. The fire was reported under control at 11:27 pm. The K-7 fire-suppression system, located over the top of the kettle, and the B-11 fixed fire-water deluge system were damaged by the explosion and did not aid fire suppression.

Morton collected on-site approximately 310,000 gallons of contaminated water from fire-fighting operations and next-day rain. Less than 10,000 gallons of contaminated firewater/stormwater reached the Passaic River, according to an estimate by Morton.<sup>15</sup>

<sup>&</sup>lt;sup>15</sup> Morton International, Inc., to NJ Department of Environmental Protection, "Discharge Confirmation Report," May 7, 1998, page 7.

### 2.3 OFF-SITE IMPACTS

During the fire, the ambient temperature was about 40°F. It was a clear night, with light winds mostly from the northeast, switching to the southeast. These winds blew the plumes of reactants, products, and smoke off the plant site. The fallout was mainly to the west of the plant. Spots were reported on cars in the neighborhood, at an adjacent candy factory, and at a car dealership one-half mile away.

Nearby residents were ordered to shelter in-place during and immediately after the fire-fighting attacks. The shelter-in-place was conducted by the Paterson Police Department and encompassed a 10-block by 10-block area around the plant. The shelter-in-place lasted for approximately 2 to 3 hours.

During and following the fire, air monitoring was performed by various organizations, including the Passaic County Department of Health, Paterson Office of Emergency Management, the Environmental Protection Agency, and Morton. Tests conducted during the fire by the Passaic County Department of Health were negative for benzene, halogenated hydrocarbons, and nitrous compounds.

Workers at two neighboring businesses and fire fighters reported throat irritation and a slight burning in their eyes and on their skin. Several odor complaints were also received from community members.

Approximately 20 hours after the incident, a health warning statement, prepared by the Passaic County Department of Health and issued jointly with the Paterson Mayor's office, was distributed to the local community. It advised residents to avoid contact with the deposited material, listed steps to be taken in case of health effects, and instructed residents on how to handle contaminated items.

Wipe samples were taken of visible material deposited on automobiles and buildings near the Morton facility. These samples contained measurable quantities of Yellow 96 Dye and *o*-NCB.



Figure 13: Building 11's Blowout Panels and Window Frames

### 2.4 PROPERTY DAMAGE

The open flooring in B-11, in conjunction with the blowout walls and windows, minimized the fire and blast damage to the load-bearing structure of the building.

The blast blew out the windows, doors, and blowout walls of B-11 (Figure 13). While there was some blast damage in the immediate vicinity of this reactor vessel, most of the damage was caused by the ensuing fire. The second blast was outside, above the roof.

Structural consultants subsequently determined that the load-bearing columns were not severely damaged. Overall, the building was still structurally sound and some of the equipment was salvageable.

## 3.0 ANALYSIS OF PROCESS CHEMISTRY

### 3.1 REACTIVE CHEMICAL ANALYSIS

The runaway chemical reaction incident in the Yellow 96 process involved two reactions: (1) the desired synthesis reaction to form the product, and (2) the undesired decomposition reaction of the product.

The heat produced by the exothermic reaction that formed the product exceeded the heatremoval capacity of the kettle and rapidly raised the temperature of the batch. That heat
generation caused the vapor pressure of the 2-ethylhexylamine (2-EHA) to rise until it boiled
and the reaction released additional gases, pressurizing the vessel. The heat released also raised
the temperature of the batch above the decomposition temperature of Yellow 96, at which point
the gaseous products of the decomposition reaction resulted in even greater pressure,
culminating in the explosion and the final release of material from the kettle.

Chilworth Technology, Inc., of Monmouth Junction, New Jersey, was hired by the the U.S. Chemical Safety and Hazard Investigation Board (CSB) to conduct a battery of calorimetric tests analyzing the Yellow 96 synthesis and decomposition reactions. Two exothermic reactions were observed: Reaction 1, the desired reaction of 2-EHA with *ortho*-nitrochlorobenzene (o-NCB) to form Yellow 96 had an onset temperature ( $T_0$ ) of 38°C. Reaction 2, the decomposition reaction of the Yellow 96 had an onset temperature of 195°C. (The onset temperature is the lowest temperature at which exothermic activity is observed.) Chilworth also determined that the onset temperatures for the generation of permanent gases were 139°C for the desired synthesis reaction and 201°C for the decomposition reaction.

<sup>&</sup>lt;sup>16</sup> Chilworth Technology, Inc., to U.S. Chemical Safety and Hazard Investigation Board, Report No. R/2713BR/0400/DYK, "Closed Tube Test (Carius Tube Test) Measurement Results and Interpretation for the Thermal Decomposition of the Formation of Automate Yellow 96," April 14, 2000.

The heat released during the synthesis reaction raised the temperature of the reaction mixture. The rate of the temperature rise depended on the balance between the reaction rate, the heat capacity of the chemicals, and the rate of heat removal by the reactor's cooling water jacket. To hold a constant temperature in the kettle after the synthesis reaction had begun, the operators manually adjusted the flow of cooling water through the water jacket, trying to balance the heat removal rate with the heat generation rate. Without any indicators for water-flow rate or for cooling-water inlet and outlet temperatures, the operators controlled the kettle's temperature based on in-house training and experience. The operators also had to take into consideration a time lag in the temperature response of the reaction mixture to the manual adjustments in the cooling-water flow.

The released heat not only raised the batch temperature but also accelerated the reaction rate, making the temperature rise more difficult to control. The accelerating reaction rate made it more likely that the heat generated by the reaction would exceed the rate of heat removal for which the kettle was designed, resulting in a runaway, uncontrollable condition. The runaway condition occurs because the rate at which heat is removed through the jacket increases linearly with increasing temperature, while the rate at which heat is generated by the reaction increases exponentially (see Figure 14).

The reaction rate is determined both by the volumetric concentrations of the two reactants and the temperature. The rate of a reaction increases exponentially with temperature. At the beginning of the reaction, the reactants are at their maximum concentrations. As the reaction proceeds to completion, the starting materials are depleted and the reaction slows down. Therefore, at the start of the batch, with a high inventory of reactants, the influence of temperature on the heat generation rate is greatest and there is the most danger of overrunning the heat removal capacity of the kettle. As will be discussed in Section 4.0, Analysis of Process Development Program, use of a semi-batch process instead of a batch process, could have provided the operators with more control over the reaction.

The operating procedures for Yellow 96 stated that the operators should heat the reactant mixture to 90°C to initiate the reaction; however, in the operators' experience, following the

operating procedures resulted in a temperature increase that was difficult to control. The operators believed that the reaction between 2-EHA and *o*-NCB started as early as 75°C (167°F) and so most operators turned the steam heating off when the reaction temperature reached approximately 70 to 80°C. The CSB confirmed the operators' observations: calorimetric testing determined that the onset temperature for the Yellow 96 synthesis reaction was 38°C. Therefore, the reaction would proceed slowly even at temperatures lower than was thought by the operators.

The operating procedure required that the operators should begin the heating process from a temperature of 40 to 42°C (104 to 108°F), but the operators usually started heating the initial mixture at whatever the batch temperature was after the addition of the 2-EHA to the *o*-NCB. The review of completed batch sheets as well as interviews showed that the starting temperature was greater than 40 to 42°C (104 to 108°F) in a number of cases, including batch 32 (as determined in interviews). Since the reaction began at 38°C, starting from a lower temperature and a correspondingly lower initial reaction rate would have given the operators more time to react and possibly control the rising temperature before the heat generation rate overran K-7's

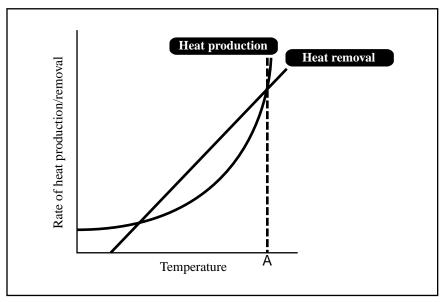


Figure 14: Heat Generation versus Heat Removal Rate

If the reaction temperature exceeds point A, the rate of heat generation exceeds the rate of heat removal and the reaction will run away.

(HSE, Designing and Operating Safe Chemical Reaction Processes, page 10)

cooling capacities. The operators had been able to do just that during previous batches that exhibited temperature excursions (see Section 5.3).

If the cooling water is incapable of removing all of the heat generated by the reaction, the temperature rises and accelerates the reaction rate. In batch 32, the accelerating synthesis reaction continued to generate heat, raising the temperature. As a result of this heating, the residual 2-EHA in the kettle began to vaporize rapidly as was observed in the 8-inch glass line between the kettle and the condenser by the operators.

In some batch operations evaporation and condensation (refluxing) can be an effective heatremoval technique. Heat generated by the reaction is used to boil a solvent or other materials
in the reactor. This vaporized material is then cooled and converted back to liquid in a
condenser. The heat is thus transferred to the water used to cool the condenser and removed
from the process. The Yellow 96 researchers in the United Kingdom considered using
evaporation and condensation as a heat-removal mechanism but it was not considered in the
Paterson plant design. Vaporization and condensation, however, did occur in batch 32, but the
vaporization proceeded at too fast a rate for all the materials to condense, while additional
noncondensable gases were also being generated. Operators had seen vigorous refluxing
during the reaction in only one previous batch (batch 31), a high-temperature excursion
beyond the normal operating limit.

As the reaction temperature approached 195°C (383°F), the undesired exothermic decomposition reaction of Yellow 96 began producing more heat and noncondensable gases, which further pressurized the vessel. The pressure in the vessel rose higher than the rupture disk pressure setting (10 psig). At about 180 to 190°C (356 to 374°F), the rupture disks vented, allowing material to escape to the catch tank and to the atmosphere. However, the venting area available through the rupture disks was insufficient to relieve the pressure being generated by the reaction, so the pressure in the kettle continued to rise. The 8-inch glass line to the condenser (see Figure 9) and the glass 2.5-inch condensate return line shattered, also venting reactants.

The pressure resulting from the Yellow 96 decomposition continued to increase rapidly and exceeded the kettle's ability to relieve through the several now-opened lines. This pressurization eventually caused the manway inspection hatch to be blown off. The expanding vapors and the decomposition gases propelled the reaction mixture through the third floor and roof as a two-phase flow of vapors and liquid.<sup>17</sup>

#### 3.2 TESTS OF RAW MATERIALS

NASA's White Sands Test Facility<sup>18</sup> and Chilworth<sup>19</sup> conducted differential thermal analysis<sup>20</sup> tests for the CSB on the two raw materials. No exothermic reactions or pressure spikes were detected for the individual reactants until temperatures were above the maximum Yellow 96 operating temperature (160°C). After the incident, the Occupational Safety and Health Administration (OSHA), the Environmental Protection Agency (EPA), and Morton analyzed the unused raw materials and determined that the reactants used were within the expected quality range. These tests confirmed that the runaway reaction was not the result of contamination from the raw materials.

\_

 $<sup>^{17}</sup>$  An analogy for the eruption of two-phase flow from the kettle is the release of gas, liquid, and foam observed when a container of carbonated beverage is shaken and then opened.

<sup>&</sup>lt;sup>18</sup> NASA, White Sands Test Facility, "NASA Analyses of the Reaction of *ortho*-Nitrochlorobenzene with 2-Ethylhexylamine," September 1998.

<sup>&</sup>lt;sup>19</sup> Chilworth Technology, Inc., to U.S. Chemical Safety and Hazard Investigation Board, Report No. R/2713/0600/BC, "Differential Scanning Calorimetry of 2-Ethylhexylamine, chloronitrobenzene and Automate Yellow 96 (Crude and Pure)," June 2, 2000.

 $<sup>^{20}</sup>$  Differential Thermal Analysis (DTA) is a preliminary screening test, similar to the Differential Scanning Calorimetry (DSC) performed by Morton in 1987. DTA is used to determine whether an exotherm occurs, the exothermic onset temperature, and the amount of heat generated. The DTA test used small samples, e.g., several milligrams. The sample is heated at a controlled rate. The onset temperature,  $T_0$ , is the temperature at which the sample first shows an observable thermal response due to reaction or decomposition.

## 4.0 ANALYSIS OF PROCESS DEVELOPMENT PROGRAM

The Yellow 96 process went through several research phases at different branches of Morton. (The Timeline in Appendix B summarizes important dates in the development and production of Yellow 96.) The company began its research with small-scale reactions in 1986 at their Hounslow, England, facility. Larger experimental batches of Yellow 96 were produced in 1987 and 1988. Morton researchers observed exothermic activity in these tests. Morton contracted Brunel University in the United Kingdom to perform differential scanning calorimetry (a typical screening test for exothermic activity) on the reaction in 1987. In these tests, "the material was found to decompose with considerable generation of heat at above 220°C." Morton developed a semi-batch, staged addition process to control the exothermic reaction rate in these early trials. The researchers added the *ortho*-nitrochlorobenzene (*o*-NCB) to the 2-ethylhexylamine (2-EHA) in four equal portions and allowed the reaction to run its course and subside between *o*-NCB additions.<sup>22</sup>

In 1989, the researchers at Hounslow wrote a review of the process in which they made a number of recommendations regarding the reaction control and safety. This review was faxed to the Paterson plant on April 28, 1989.<sup>23</sup> Among other things, the researchers recommended controlled cooling-water addition directly into the reactor as an emergency method to stop a runaway reaction.

This process review memo also included the recommendation that accelerating rate calorimetry testing be performed to determine "the rate of reaction under the worst reaction conditions ... the rate of decomposition of the finished product ... [and] pressure rise data which could be

<sup>&</sup>lt;sup>21</sup> CSB-NJ249, CSBINSP002548, Morton Internal Memorandum, R. Pollington to C.J. Bird, et al., "Thermal Stability of Yellow 152," April 8, 1988.

<sup>&</sup>lt;sup>22</sup> During much of the development work, Morton referred to the Yellow 96 material as "Liquid Yellow 152" or "Sudan Yellow 152."

<sup>&</sup>lt;sup>23</sup> CSB-NJ248, CSBINSP002476, fax message, A. Pearce to J.J. Fuerholzer, April 28, 1989.

used to size emergency venting equipment ...."<sup>24</sup> Morton did not perform these additional tests or install the recommended safety equipment.

In late 1989, Morton transferred its research effort on Yellow 96 to the United States. Initial research was conducted at the Paterson plant. Paterson revised the process from semi-batch to a full-batch process in order to minimize employee exposure to *o*-NCB. In the batch process, the full amounts of *o*-NCB and 2-EHA were added to the reactor first, and heat was then applied to initiate the reaction and drive it to completion. This procedure, with one total addition of *o*-NCB versus the four partial additions in the semi-batch process, was used throughout Yellow 96 production at Paterson. Morton did not take into account that switching from their initial, semi-batch process to the full-batch process resulted in a more hazardous condition.

In *Inherently Safer Chemical Processes*, the Center for Chemical Process Safety notes: "Semibatch or gradual addition batch processes [Morton's initial process design] limit the supply of one or more reactants, and increase safety when compared to batch processes in which all reactants are included in the initial batch charges [Morton's production process]. For an exothermic reaction, the total energy of reaction available in the reactor at any time is minimized." The U.K. Health and Safety Executive (HSE) writes in a recent publication that semi-batch processes "reduce the quantity of reactant present and controlling the addition rate may stop the reaction in the event of a hazard arising." At the start of the batch process, when the reactant concentrations were at their maximum levels, the influence of temperature on the rate of heat generation was greatest, and there was the most danger of exceeding the heat removal capacity of the kettles.

Paterson's research did not specifically test for the exothermic reactions and their lab-scale work did not reveal the runaway potential of these reactions. After receiving additional

<sup>&</sup>lt;sup>24</sup> CSB-NJ249, Morton Internal Memorandum, R. Pollington to C.B. Bird, et al., "LY 152 Process Review," April 8, 1989.

<sup>&</sup>lt;sup>25</sup> Center for Chemical Process Safety. *Inherently Safer Chemical Processes, A Life Cycle Approach*; American Institute of Chemical Engineers: New York, 1996, 44.

<sup>&</sup>lt;sup>26</sup> Health and Safety Executive. "Designing and Operating Safe Chemical Reaction Processes," HSE Books: Norwich, U.K., 2000, 16–17.

documentation from Hounslow alerting them to the possibility of a runaway exothermic reaction, including the process review memo noted above, Paterson researchers performed further experiments and determined that they could adjust the temperatures of the reaction to "reduce the potential for overheating the mixture."

Morton also conducted research at its Ringwood, Illinois, semiworks facility, producing six trial batches of material, in sizes of 80 to 425 gallons. In these pilot-scale batches, Morton was able to control the exothermic reaction within operating limits.

Paterson staff used a "Premanufacturing Process Review Checklist" as a guide for bringing Yellow 96 to full-scale production in 1990. The Yellow 96 checklist contained an information package (process transmittal) received from the Ringwood semiworks facility. The information included batch sheets from the Ringwood batches, material safety data sheets (MSDSs) for the materials used in the process, and several memos and notes relating to the process. The memos noted the presence of an exothermic reaction but stated that the process could be controlled by correctly following the operating steps.

Morton did not conduct a preliminary hazard assessment when they brought Yellow 96 to production in 1990. Preliminary hazard assessment and Process Hazard Analysis techniques were in use throughout the chemical process industries at this time and had been gathered and published by the Center for Chemical Process Safety in 1989, 3 years before OSHA's promulgation of the Process Safety Management rule.<sup>27,28</sup>

The observations by the Morton researchers of the several laboratory and pilot-scale batches performed in the United States were the determining factor in Paterson's analysis of the safety of the process. To design a safe reaction process, certain basic information is required. The

<sup>&</sup>lt;sup>27</sup> Center for Chemical Process Safety. *Guidelines for Hazard Evaluation Procedures*, American Institute of Chemical Engineers: New York, 1985.

<sup>&</sup>lt;sup>28</sup> Center for Chemical Process Safety. *Guidelines for Technical Management of Chemical Process Safety*, American Institute of Chemical Engineers: New York, 1989.

empirical ability to control the process in laboratory and pilot plant should have been augmented by additional key engineering work, such as:

- Conducting additional calorimetric testing when the process was changed from staged addition of *o*-NCB to staged heating of the entire reaction mass.
- Calculating a heat and mass balance to determine if there was sufficient heat removal
  capability in the reactors to handle foreseeable events and to determine the influence of
  reactor vessel size on this function.
- Determining the worst case venting scenario and sizing the reactor's safety relief devices accordingly. The pressure relief devices on the Paterson reactors had been sized for the scenario of an external fire that would boil xylene in the kettle. Morton did not run calculations to determine if the relief devices could safely vent the pressure generated by a runaway exothermic reaction or if the reaction vessels were strong enough to safely contain the maximum expected pressure.

# 5.0 ANALYSIS OF PROCESS SAFETY MANAGEMENT PROGRAM

Morton's Process Safety Management (PSM) program did not require adherence to a number of industry good practice guidelines for the safe management of reactive chemical processes.

Morton also did not effectively implement important requirements of their internal PSM program. Deviations in the following areas were important factors leading to the accident:

- Process Safety Information
- Process Hazard Analysis
- Investigation of Problems with Previous Batches
- Management of Change
- Operating Procedures and Training

#### 5.1 PROCESS SAFETY INFORMATION

Paterson facility personnel were not aware of the existence of the decomposition reaction. The Process Safety Information (PSI) package, which was used by the Paterson personnel to design the Yellow 96 production process in 1990 and which served as the basis for a Process Hazard Analysis (PHA) conducted in 1995, noted the desired exothermic synthesis reaction, but did not include information on the undesired exothermic decomposition reaction.

The Yellow 96 process safety information package did not contain details of the research on the exothermic reactions performed at Hounslow nor did it contain the recommendations made by Hounslow for process safety, control, and additional testing in the "LY 152 Process Review" memo, which had been faxed to Paterson on April 28, 1989. Inclusion of this information in the process safety information package was a requirement of Morton's PSM program.

Morton's Material Safety Data Sheet (MSDS) for Yellow 96 Dye stated that the National Fire Protection Association (NFPA) Reactivity Hazard Rating<sup>29</sup> for this material was a 0 (on a 0 to 4 scale, with 4 being the most reactive). The U.S. Chemical Safety and Hazard Investigation Board (CSB) has determined that the proper reactivity rating for Yellow 96 Dye is 1.<sup>30,31</sup> The reactivity rating is a ranking of the "degree of susceptibility of materials to energy release. Some materials are capable of rapid release of energy by themselves, through self-reaction or polymerization, or can undergo violent explosive reaction through contact with water or other extinguishing agents or with certain other materials."<sup>32</sup> The NFPA defines 0 materials as "materials that in themselves are normally stable, even under fire conditions," while 1 materials are "normally stable, but ... can become unstable at elevated temperatures and pressures."<sup>33</sup> The NFPA ratings are used by emergency responders, employees, and customers, as an indicator for the degree of hazard associated with a chemical. Erroneous information regarding reactive hazards can result in errors in handling or responding to emergencies. In this incident, the difference did not affect the emergency response activities.

The Yellow 96 Dye MSDS also stated that the compound's boiling point was 100°C. The CSB determined that the boiling point is actually much higher, approximately, 330°C, which is greater than the decomposition onset temperature of 195°C. While not contributing to causing the incident, the foregoing MSDS discrepancies are examples of shortcomings in Morton's Process Safety Information package.

-

<sup>&</sup>lt;sup>29</sup> NFPA704, "Standard System for the Identification of the Hazards of Materials for Emergency Response," 1996 edition, pages 704–707. The NFPA hazard rating system is intended to provide basic information for fire fighters and emergency responders. In addition to reactivity, the NFPA system rates fire and health hazards on the same 0 to 4 scale.

<sup>&</sup>lt;sup>30</sup> Chilworth Technology, Inc., to U.S. Chemical Safety and Hazard Investigation Board, Report No. R/2785/0600/BC, "Instantaneous Power Density via Differential Scanning Calorimetry," June 26, 2000.

<sup>&</sup>lt;sup>31</sup> Based on determination of the Instantaneous Power Density (IPD) of Yellow 96 per the method of NFPA 704, 1996 edition.

<sup>&</sup>lt;sup>32</sup> NFPA704, "Standard System for the Identification of the Hazards of Materials for Emergency Response," 1996 edition, pages 704–707.

<sup>&</sup>lt;sup>33</sup> *Ibid.*, pages 704–708.

#### 5.2 PROCESS HAZARD ANALYSIS

Process hazard analysis (PHA) is a structured, in-depth examination of a chemical plant process. The objectives of a PHA are to:

- identify the factors in the process that have the potential to cause undesired events (process hazards);
- uncover the foreseeable sequences of events (scenarios) that could lead to the realization of these hazards;
- evaluate the consequences of these scenarios should they occur;
- propose improvements, as warranted, to equipment and procedures that either reduce or eliminate the hazards, prevent the scenarios from occurring or mitigate their consequences.

The PHA conducted for the Yellow 96 process did not address the consequences of potential deviations such as excessive heating, a runaway reaction, or the inability to provide enough cooling to maintain temperatures in a safe operating range.

The formal PHA for Yellow 96 was conducted in January 1995, approximately 4 years after the first batch was produced at Paterson. The PHA was performed using the "What If?" method of analysis. The PHA team analyzed the raw material storage tanks; the weigh tanks; the kettle vessel/agitation/instrumentation; the kettle condensers, receivers, piping, valves, and pumps; the elevator and pallet jack; the water scrubber; the dye coupling tanks; and the various site support systems. The PHA did not specifically address the processing of Yellow 96 in K-7 but generally covered all of the reactor kettles, both 1000- and 2000-gallon capacity.

As noted earlier, the Paterson Plant received a number of memos from the Ringwood facility that indicated the potential for a thermal runaway in the Yellow 96 process. Ringwood stated, "If the batch [*ortho*-nitrochlorobenzene (*o*-NCB) charge to the kettle] is left to warm, then it

will exotherm strongly upon the addition of the 2-ethylhexylamine."<sup>34</sup> In another memo, referring to the first 100-gallon, pilot-scale batch, Ringwood noted, "The concern about exothermic conditions as expressed by... [the Morton Hounslow facility] had been seen previously during the initial R&D [research and development] work. This can easily be handled by starting the reaction at ambient temperature and proceed with staged heat-up with holds at predetermined temperature ranges."<sup>35</sup>

When the question, "What if runaway reaction occurs?" was asked, the PHA team recorded the hazard and consequences as "Not Applicable." The PHA team relied on the information from the Ringwood pilot plant and the success of the pilot batches and the apparent success of the Paterson batches to reach this conclusion. As noted earlier, PHA team members stated that they were not aware of the work done in Hounslow to characterize the exothermic reactions although this work had been sent to Paterson in 1989. The PHA team did not take into consideration the potential for a runaway reaction, although the potential was evident in the product development information.

An effective PHA program requires examination of deviations from normal operations that could turn an exothermic reaction into a runaway situation. The PHA team should have considered such deviations as: "What if the *o*-NCB is warmer than specified prior to 2-EHA addition?" and "What if the predetermined temperature ranges of the staged heat-up process cannot be met due to equipment or instrumentation malfunction?" The PHA addressed the question of the failure of the heating system, but it did not ask the question, "What if there is inadequate cooling?"

The PHA team did not consider the potential ramifications of the high temperature excursions in batches 3, 5, 14, and 15 (see Section 5.3 – Investigation of Problems with Previous Batches). Investigation of these occurrences would have provided an opportunity to correct design problems, which likely would have prevented the incident.

<sup>34</sup> CSB-NJ250, CSBINSP002395, Morton Internal Document, Automate Yellow 96, Process Suggestions.

<sup>35</sup> CSB-NJ250, CSBINSP002414, Morton Internal Memorandum, M. Friswell to J.J. Fuerholzer, May 18, 1989.

As a result of not recognizing the potential for a runaway reaction, the PHA team did not consider the need for additional safeguards, such as the ones Hounslow recommended in the 1989 process review memo. These recommendations included: temperature alarm, agitator failure alarm, level alarm, pressure alarm, and emergency cooling water addition directly into the reactor.<sup>36</sup>

The late Frank P. Lees, an internationally recognized process safety expert, stated, with regard to emergency safety measures:

There are a number of emergency measures that can be taken if a process deviation occurs which threatens to lead to a runaway reaction. The prime measures are:

- (1) inhibition of reaction;
- (2) quenching of reaction;
- (3) dumping.

The reaction may be stopped by the addition of an inhibitor, or short stop. This involves the use of an inhibitor specific to the reaction in question....

Quenching involves adding a quenching agent, usually water under gravity, to the reaction mass to cool and dilute it....

The third method is dumping, which involves dropping the reactor charge under gravity into a quench vessel beneath which contains a quench liquid.

Other methods, which can be used to slow the reaction but are not generally ranked as prime emergency safety measures, include:

- (1) shut-off of feed;
- (2) direct removal of heat;
- (3) indirect removal of heat;
  - (a) full normal cooling;
  - (b) emergency cooling.<sup>37</sup>

The Hounslow recommendations of 1989 did suggest controlled quenching of the reaction with water as an emergency safety measure. The Lees publication does not list the measures actually used at Paterson (direct removal of heat and full normal cooling) as prime emergency safety

<sup>&</sup>lt;sup>36</sup> CSB-NJ249, Morton Internal Memorandum, R. Pollington to C.B. Bird, et al., "LY 152 Process Review," April 8, 1989.

<sup>&</sup>lt;sup>37</sup> Lees, Frank P. *Loss Prevention in the Process Industries; Hazard Identification, Assessment and Control,* Volume 1, 2<sup>nd</sup> Edition, Butterworth-Heinemann: Oxford, 1996, 11/59–60.

measures. Quenching with water may not have been appropriate given the fact that the process was being run above the boiling point of water (condenser and relief vents would have had to be sized to safely handle the water vapor generated as the heat of reaction was removed from the kettle); however, this is another example of a possible safety improvement that should have been considered during the process design effort.

The PHA team also did not question whether the relief device sizing was adequate. Effective PSM programs require that PHA teams consider scenarios that might require pressure relief, such as runaway reactions, loss of cooling, loss of agitation, or errors in the addition of reactants. The necessary venting area is then determined through laboratory testing and calculations. Venting scenarios such as these were not discussed during the Yellow 96 PHA. Instead, the PHA participants relied on the information they had received from the Ringwood pilot plant that a runaway situation was not expected. As a result, the kettle's venting systems were not designed to handle the pressure generation rate of the runaway reaction but had instead been sized for a scenario of an external fire that would boil xylene in the kettle.

After the incident, Morton calculated that a vent area of 116 square inches would have been required to properly vent the two-phase flow mixture that resulted from the decomposition reaction.<sup>38</sup> On K-7, the 6-inch rupture disk had a venting area of only 28.3 square inches.

#### 5.3 INVESTIGATION OF PROBLEMS WITH PREVIOUS BATCHES

reactions and two-phase flow.

A number of previous batches of Yellow 96 had exhibited unexpected exothermic activity as shown by high temperature excursions beyond the normal operating range. These batches exhibited unusual temperature profiles or exceeded the maximum operating temperatures. In

43

<sup>&</sup>lt;sup>38</sup> Morton calculated the required vent area using the DIERS methodology. DIERS (Design Institute of Emergency Relief Systems) is a consortium of companies, formed in 1976 by the American Institute of Chemical Engineers, to develop methods for the design of emergency relief systems to handle runaway reactions. The DIERS group has developed computer programs and a bench-scale test apparatus for assessing the venting requirements of runaway

each of these incidents, the operators were able to regain control of the batch temperature and complete the batch. Management did not investigate these warning events in the processing history of Yellow 96 and did not consider these previous incidents during the PHA.

Significant prior incidents involving 1000-gallon reactor vessels included the following:

- Batch 3 (1991):<sup>39</sup> The operators noted on the batch sheet "cooling not controlling temp." The operators recorded a temperature of 134°C during the step for heating the batch from 90 to 110°C.
- Batch 5 (November 1991): The operators noted "Temp override to 120 ... cooling inadequate to control temp" during a specified temperature hold at 108 to 110°C.
- Batches 14, 15, and 18 (July and September 1994, and September 1995): The temperature recording charts for these batches indicate that the temperature rose quickly and remained off-scale (greater than 150°C) for approximately 30 minutes for batches 14 and 15 and 75 minutes for batch 18.

Starting with batch 25 in 1996, Morton began producing Yellow 96 in 2000-gallon reactor vessels. Significant occurrences following this change included:

- Batch 28 (April 1997): The operators noted on the batch sheet "cooling water of no use," when trying to maintain the batch temperature at 110°C. The batch sheets indicate that batch temperature rose much more quickly than expected.
- Batch 30 (October 1997): The temperature of this batch rose quickly and remained off the temperature recording chart (maximum temperature of 150°C) for approximately 30 minutes.

<sup>&</sup>lt;sup>39</sup> Two Morton batch sheets were labeled as batch 3. The batch in question was labeled CSBINSP003200-3213 in the data received from Morton.

• Batch 31 (March 1998): As in batch 30, the reactor temperature rose quickly and remained off the chart for approximately 45 minutes. Based on operators' comments during interviews, the temperature of this batch reached 180–200°C.

The operators' written notes in the batch sheets, detailed above, should have served as notification to management of the temperature control problems and prompted the supervisors to investigate these problems. However, the operators did not always record high temperatures on the batch sheets and they did not verbally inform supervisors of the temperature excursions when they were able to regain control of a batch. One operator reported in an interview that he had brought these issues to the attention of his supervisor, but no supervisors recalled this contact. Several supervisors were aware that high temperatures had occurred in the past. However, supervisors stated in interviews that high temperatures were considered a quality concern, not a safety issue. The batch sheets for Yellow 96 mirrored this quality concern, stating, "DO NOT heat batch above 160°C or yield and quality will be lower."

#### 5.4 MANAGEMENT OF CHANGE

Beginning with batch 25, in 1996, Paterson began producing Yellow 96 in 2000-gallon kettles versus the 1000-gallon kettles that had been used for the first 24 batches. At that time, Paterson also scaled-up the Yellow 96 batch size by approximately 9 percent. The CSB determined that the combination of these two changes resulted in a reduction of approximately 10 percent in available heat transfer area per gallon of material. Therefore, the batches produced in the 2000-gallon kettles had less cooling per gallon of reacting material than batches made in the 1000-gallon kettles. Given the fact that the reaction was being run at temperatures very close to the runaway conditions, it was less likely that the operators would be able to control the process in the larger kettles.

Paterson did not use its management of change procedures to review the safety of these changes even though they met the definition of a change in Paterson's PSM program. The batch sheets

were never modified to reflect the use of 2000-gallon kettles. The batch sheet in use at the time of the April 1998, incident was last revised in August 1996. It specified the use of a 1000-gallon kettle. The scaled up volumes of *o*-NCB and 2-EHA were indicated on the batch sheets by crossing-out the old volumes and writing in the increased amounts.

#### 5.5 OPERATING PROCEDURES AND TRAINING

The Yellow 96 batch sheet contained little direction for the operators on how to manage the exothermic reaction between *o*-NCB and 2-EHA. As a result, each operator ran the Yellow 96 process slightly differently. This lack of direction had safety consequences, as discussed in the examples below.

- The batch sheet stated, after adding *o*-NCB to the kettle, to "Adjust temperature of kettle to 40–42°C with mixing." With an onset temperature of 38°C, higher temperatures could lead to early initiation of the reaction and make it less likely that the operators could control the reaction.
- The batch sheet stated, after adding the 2-EHA, to "Make sure cooling water is on the condenser then carefully heat batch to 90°C. Note: DO NOT overheat or batch will start to exotherm." The next step was to "[c]arefully give batch small shots of steam to raise the temperature 2–3°C if necessary. Watch batch temperature carefully as batch will exotherm from 90°C–110°C over 10 minutes." There were no instructions on how much steam to use or how long to apply steam. Consequently, each operator had their own technique and looked for different temperature milestones to determine when to switch from steam to cooling water. The operators who ran batch 32 stated that they let steam enter the vessel jacket to heat up the batch for 5 to 10 minutes with 5 to 10 pounds of steam pressure on the jacket. They did not apply cooling water until the batch reached a temperature of 100 to 110°C. This was contrary to the experience of other operators and supervisors who stated

that the amount of steam admitted into the jacket should be minimal, lasting 1 to 5 minutes, and cooling water should be applied when the batch temperature reached 70 to 80°C.

• A note following the final reaction step stated, "DO NOT heat batch above 160°C or yield and quality will be lower." Operators and supervisors stated during interviews that they had not been trained regarding the risk of a runaway exothermic reaction in the Yellow 96 process. They believed that temperatures higher than the maximum temperature of 160°C would result only in quality problems with the finished product. In addition, the temperature chart could not record temperatures above 150°C, limiting Morton's ability to document the temperature profile of a batch and identify abnormal temperature deviations.

The additional steam used in batch 32 raised the reaction rate of the Yellow 96 synthesis reaction to a point at which it was generating heat faster than it could be removed by cooling water. The immediate cause of the incident highlights the dangerous circumstances under which the operators were instructed to run the Yellow 96 process:

- The batch sheet provided incomplete information on how much heating the batch required. New operators were trained on-the-job by working with an experienced operator, but batches of Yellow 96 were made infrequently, and so on-the-job training was infrequent. Each operator used their own experience as their guide.
- There was no instrumentation that operators could use to measure the amount of steam being used or cooling water temperatures to ensure consistency of batch temperatures from batch to batch.
- While the operators and supervisors knew the batch was sensitive to heat, they were unaware of the possible outcomes of a runaway reaction.

Plant operating procedures (batch sheets) did not address the handling of emergency situations in the kettles. Operators were not sufficiently trained to understand fully, or to react appropriately, to the runaway reaction. Other than the instruction to ensure that the cooling water was on, the operators were given no other direction for emergency situations. They were

not trained to recognize the hazards associated with the Yellow 96 process and consequently did not recognize when they should have evacuated the building. Operators were instructed to obtain help from supervision when unusual events occurred.

On the evening of the incident, the supervisor, the two principle operators, and two other chemical operators stayed by the runaway kettle while: (1) the rapidly rising batch temperature exceeded the operating procedure limit of 160°C, (2) the residual 2-EHA started boiling and the reaction generated additional gases, (3) the violently boiling mixture flooded the condenser, (4) the kettle rupture disks actuated because of the vessel's pressurization, (5) the kettle began rumbling and shaking, and (6) the kettle temperature exceeded the decomposition onset temperature range for Yellow 96 of 195°C. After the operators established that heating was off, full cooling was on and the temperature of the batch continued to rise, their presence could not contribute anything to preventing an incident such as the one that occurred.

## 6.0 REGULATORY OVERSIGHT ANALYSIS

The Occupational Safety and Health Administration's (OSHA) Process Safety Management (PSM) standard (29 CFR 1910.119) provides only minimum requirements for process safety management and provides little guidance with respect to reactive chemical process safety management. The lack of guidance did not contribute directly to causing the incident. However, additional guidelines in such areas as reporting and investigating deviations from normal operations, the use of chemical screening techniques, and proper design for pressure relief, emergency cooling, and safety interlock systems would likely have helped the Morton Paterson staff to recognize the hazards of the Yellow 96 process and take steps to avoid the incident.

#### 6.1 REGULATORY COVERAGE

The OSHA PSM standard did not cover the Yellow 96 process. However, Morton included the process under its internal PSM program, which was applied to OSHA-regulated processes and certain other processes. In most respects, Morton patterned its program after the OSHA standard; however, there were significant omissions and differences. Also, the Morton program did not require adherence to a number of industry good practices for the safe management of reactive chemical processes.

OSHA only refers to reactivity hazards as two of the information requirements in the PSM standard's Process Safety Information element subheading, "Information pertaining to the hazards of the highly hazardous chemicals in the process," 1910.119(d)(1): "(iv) Reactivity data [and] (vi) Thermal and chemical stability data." In addition, the Non-Mandatory Appendix to the standard states,

"The information to be compiled about the chemicals, including process intermediates, needs to be comprehensive enough for an accurate assessment of the fire and explosion characteristics, reactivity hazards, the safety and health hazards to workers, and the corrosion and erosion effects on the process equipment and monitoring tools. Current material safety data sheet (MSDS)

information can be used to help meet this requirement which must be supplemented with process chemistry information including runaway reaction and over pressure hazards if applicable."

The OSHA PSM standard covers certain reactive chemicals ranked as 3 and 4 under the National Fire Protection Association's (NFPA) 0 to 4 reactivity ranking system.<sup>40</sup> Reactive chemicals are not covered under the Environmental Protection Agency's (EPA) Risk Management Plan rule. Some reactive chemicals are listed by the EPA because they qualify for inclusion due to their toxic or flammable properties. The raw materials and the Yellow 96 Dye were all assigned a 0 reactivity rating on their respective material safety data sheets. However, as was the case with the Yellow 96 process, many chemicals with low reactivity rankings can be very reactive in combination with other chemicals or at temperatures that are reached only as a result of deviations from normal operating conditions.

In 1995, OSHA received a petition<sup>41</sup> to promulgate an Emergency Temporary Standard (ETS) as the result of an incident at Napp Technologies, Inc., in Lodi, New Jersey, on April 21, 1995, that killed five people. The petition stated that the PSM standard "fails to comprehensively cover reactive chemicals" and requested that OSHA reopen the standard. As of August 2000, OSHA has not acted on this petition.

-

<sup>&</sup>lt;sup>40</sup> In NFPA 704, the NFPA defines "3s" as "materials that in themselves are capable of detonation or explosive reaction, but that require a strong initiating source or that must be heated under confinement before initiation." "4s" are defined as "materials that in themselves are capable of detonation or explosive reaction at normal temperatures and pressures."

<sup>&</sup>lt;sup>41</sup> Eric Frumin, et al., to Mr. Joe Dear, Asst. Secretary for Occupational Safety and Health, "Petition for Emergency Revision of Standards on Process Safety Management and Emergency Response," October 23, 1995. The petitioners were Union of Needletrades, Industrial and Textile Employees; United Steelworkers of America; Oil, Chemical and Atomic Workers; AFL-CIO; International Association of Fire Fighters and International Chemical Workers Union.

#### 6.2 MORTON PSM PROGRAM

Morton's written Process Safety Management program did not include a number of OSHA PSM requirements. The U.S. Chemical Safety and Hazard Investigation Board (CSB) also identified areas in which Morton did not implement their PSM program.

Examples of inadequacies in Paterson's PSM program included the following:

- Under the requirements for what the Process Hazard Analysis (PHA) shall address, the Morton program did not include the OSHA requirement for "The identification of any previous incident which had a likely potential for catastrophic consequences in the workplace." As stated earlier, investigation of these occurrences would have provided an opportunity to correct design problems, which likely would have prevented the incident.
- Under OSHA PSM requirements, an operating procedure is required for Emergency Shutdown. Morton's program simply lists "Emergency Shutdown" in a list of required procedures and omitted OSHA's requirements that the procedures should state the conditions under which shutdown is required and the operator's responsibilities. Inclusion of this information in operating procedures and training likely would have led the operators to evacuate sooner, thus preventing their injuries.

Examples of inadequacies in Paterson's implementation of its PSM program included the following:

• Morton's program required that the process safety information package should contain "Copies of any laboratory, pilot plant, or other testing work (including that performed outside the company) which pertains to the hazards posed by the chemicals used in the process." There were a number of memos and notes that touched on the exothermic nature of the Yellow 96 process, but the testing results and memos that explicitly discussed the runaway potential were not provided to the PHA team or used to inform operations personnel. Using this information in process reviews and in training would have made personnel more aware of the hazards of the process.

- Morton's program required information on chemical reactions and equations for primary and important secondary, or side reactions addressing all chemicals associated with the process, including discharge and by-products. Also required, if available, were kinetics data for important process reactions, including order, rate constants vs. time, approach to equilibrium, and kinetics data for undesirable reactions, such as decompositions and autopolymerizations. This information was not compiled for the Yellow 96 process although the information had been developed and was available.
- The change from the 1000-gallon to the 2000-gallon kettle was not approved through a Management of Change process, although the change met Morton's definition of a change. A change of this magnitude should also have been reviewed in a PHA per Morton's procedure. Again, Morton missed an opportunity to assess the hazards of the process and take steps to avoid an incident.

#### 6.3 GOOD PRACTICE GUIDELINES

Good practice guidelines, such as the Center for Chemical Process Safety publications,<sup>42,43</sup> were available prior to the startup of Yellow 96 production in 1990. Other guidelines (see References) became available prior to the Yellow 96 Process Hazard Review in 1995. Use of these guidelines would have provided the Morton Paterson staff with information on the means to identify the potential reactive hazards and would likely have led them to take steps to prevent the incident.

Additional guidelines are now available from the Center for Chemical Process Safety's books on reactive chemicals (see References), Lees's *Loss Prevention in the Process Industries*<sup>44</sup> and

<sup>&</sup>lt;sup>42</sup> Center for Chemical Process Safety. *Guidelines for Hazard Evaluation Procedures*, American Institute of Chemical Engineers: New York, 1985.

<sup>&</sup>lt;sup>43</sup> Center for Chemical Process Safety. *Guidelines for Technical Management of Chemical Process Safety*, American Institute of Chemical Engineers: New York, 1989.

<sup>&</sup>lt;sup>44</sup> Lees, Frank P. *Loss Prevention in the Process Industries; Hazard Identification, Assessment and Control*, 2<sup>nd</sup> Edition, Butterworth-Heinemann: Oxford, 1996.

the U.K. Health and Safety Executive's booklet, "Designing and Operating Safe Chemical Reaction Processes." The U.K. guidelines, published in May 2000, are a consensus product of government, industry, and labor. Use of these types of guidance documents by Morton staff could have provided them with sufficient information and awareness of the reactive hazards that likely would have helped them to take actions to prevent the incident.

Government-issued safety guidelines on other topics, such as those issued by OSHA and EPA, have been used extensively by industry. For example, the EPA's Off-Site Consequence Analysis Guidance is used by industry in complying with the EPA's Risk Management Plan requirements.

#### 6.4 RECENT CATASTROPHIC REACTIVE CHEMICAL INCIDENTS

The Chemical Safety Board, and safety professionals in general, currently face limitations in their ability to obtain information on reactive chemical incidents. Detailed analysis of root causes is only available for several major incidents in recent years. Expanded information on the root causes of incidents would provide data on trends in reactive chemical process safety management and on the effects of federal and state regulations and consensus standards on the frequency and severity of reactive chemical incidents.

#### Napp Technologies Incident<sup>46</sup>

The 1995 Napp explosion and fire in Lodi, New Jersey resulted in five deaths as well as injuries, public evacuations, and serious damage both on and off the site. A joint EPA/OSHA team investigated this event. At the time of the incident, Napp was conducting a mixing operation involving water-reactive chemicals. The operation, which should have been completed in less

<sup>&</sup>lt;sup>45</sup> Health and Safety Executive. "Designing and Operating Safe Chemical Reaction Processes," HSE Books: Norwich U.K., 2000.

<sup>&</sup>lt;sup>46</sup> EPA/OSHA Joint Chemical Accident Investigation Report, Napp Technologies, Inc., Lodi, New Jersey, EPA 550-R-97-002, October 1997.

than 1 hour, continued for nearly 24 hours. Operators noticed an unexpected reaction taking place in the blender, producing heat and the release of a foul-smelling gas. During an emergency operation to remove the contents of the blender, the material ignited and a deflagration occurred that resulted in the deaths of the employees and the destruction of the facility.

According to the EPA/OSHA report, the most likely cause of the incident was the inadvertent introduction of water into water-reactive materials (aluminum powder and sodium hydrosulfite) during the mixing operation. The water caused the sodium hydrosulfite in the blender to decompose, generating heat, sulfur dioxide, and additional water. The decomposition process, once started, was self-sustaining. The reaction generated sufficient heat to cause the aluminum powder to react rapidly with the other ingredients and generate more heat, until the point of deflagration was reached. As in the Morton case, the chemicals and chemical reactions involved in the Napp incident were not covered under the OSHA PSM standard.

#### Georgia-Pacific Resins Incident<sup>47</sup>

In 1997, an explosion at a resins production unit at Georgia-Pacific Resins, Inc. in Columbus, Ohio, killed one worker and injured four others. This explosion was caused by a runaway reaction. As detailed in an EPA Chemical Safety Case Study on this event, "the runaway was triggered when, contrary to standard operating procedures, all the raw materials and catalyst were charged to the reactor at once followed by the addition of heat. Under the runaway conditions, the heat generated exceeded the cooling capacity of the system and the pressure generated could not be vented through the emergency relief system causing the reactor to explode."

The PHA conducted for the Georgia-Pacific process did not consider the failure to control the rate of chemical addition to the process. In addition, the pressure relief system was not sized to handle the pressure rise from such an event.<sup>48</sup>

<sup>&</sup>lt;sup>47</sup> U.S. Environmental Protection Agency. "How to Prevent Runaway Reactions, Case Study: Phenol-Formaldehyde Reaction Hazards," EPA 550-F99-004, August 1999.

<sup>&</sup>lt;sup>48</sup> Belke, James C. "Recurring Causes of Recent Chemical Accidents," proceedings of the International Conference and Workshop on Reliability and Risk Management, September 15–18, 1998, page 463.

Napp, Morton, and Georgia-Pacific were three of the most significant and highly studied reactive chemical incidents to occur in the United States in recent years but they were not the only incidents:

- In its Safety Alert on the Georgia-Pacific incident, EPA noted six other phenolformaldehyde reaction incidents that had occurred since 1989.
- Databases such as the EPA's Emergency Response Notification System, OSHA's incident statistics, and the U.K. Institution of Chemical Engineers' incident database contain over 30 events in the last decade that were characterized by keywords such as "exothermic reaction" or "runaway reaction."

<sup>&</sup>lt;sup>49</sup> U.S. Environmental Protection Agency. "How to Prevent Runaway Reactions, Case Study: Phenol-Formaldehyde Reaction Hazards," EPA 550-F99-004, August 1999, page 2.

## 7.0 ROOT AND CONTRIBUTING CAUSES

#### 7.1 ROOT CAUSES

1. Neither the preliminary hazard assessment conducted by Morton in Paterson during the design phase in 1990 nor the process hazard analysis conducted in 1995 addressed the reactive hazards of the Yellow 96 process.

Not addressing these hazards resulted in the following design, operational, and training deficiencies:

- The kettle cooling system could not safely control the exothermic Yellow 96 synthesis reaction.
- The kettle was not equipped with safety equipment, such as a quench system or a reactor dump system, to stop the process to avoid a runaway reaction.
- Rupture disks were too small to safely vent high pressure in the kettle in the event of either of the two foreseeable runaway reactions.
- Morton converted its Yellow 96 production from a staged, incremental addition (semibatch) process to a staged heating (batch) process without assessing the possible hazards of this change, e.g., the increased difficulty of controlling heat output.
- Operating procedures did not cover the safety consequences of deviations from normal operating limits, such as runaway reactions, or specify steps to be taken to avoid or recover from such deviations.
- Training did not address the possibility of a runaway reaction and how operators should respond to avoid injury if a runaway reaction could not be controlled.

2. Process safety information provided to plant operations personnel and the process hazard analysis team did not warn them of the potential for a dangerous runaway chemical reaction.

Morton internal memoranda had documented that the desired reaction to form Yellow 96 from *ortho*-nitrochlorobenzene (*o*-NCB) and 2-ethylhexylamine (2-EHA) was exothermic and that Yellow 96 would begin to decompose rapidly (runaway) at temperatures close to the upper operating temperature. Morton researchers also had identified several situations, such as loss of cooling, that might give rise to temperatures capable of causing violent decompositions. Although information on the reactive hazards was contained in plant files, operators and supervisors were unaware that a dangerous decomposition reaction was possible.

#### 7.2 CONTRIBUTING CAUSES

1. The hazards of previous operational deviations were not evaluated.

Management did not investigate evidence in numerous completed batch sheets and temperature charts of high temperature excursions beyond the normal operating range. Investigation of these incidents likely would have provided an opportunity to uncover the process's reactive hazards and correct design and other problems.

2. Morton did not follow their Management of Change procedures to review changes made in reaction kettle and batch size.

Morton changed the Yellow 96 processing equipment from 1000-gallon to 2000-gallon kettles and also increased the batch size by 9 percent in 1996. Morton did not follow its Management of Change procedures and did not review the changes for possible safety consequences. A Management of Change review likely would have provided another

opportunity for Morton to uncover the process's reactive hazards and correct design problems. The review likely would have also revealed that the changes made resulted in a decrease of 10 percent in the heat transfer area per gallon of reactants. Half of the batches made after this change exhibited temperature excursions versus 20 percent in the batches made before the change.

## 8.0 RECOMMENDATIONS

#### Morton International, Inc. (a wholly owned subsidiary of Rohm and Haas Company)

Establish a program that ensures that reactive chemical process safety information and operating experience are collected and shared with all relevant units of the company (98-006-I-NJ-R01).

#### Morton International, Inc.'s Paterson, New Jersey Plant

- 1. Revalidate Process Hazard Analyses for all reactive chemical processes in light of the findings of the U.S. Chemical Safety and Hazard Investigation Board (CSB) report and upgrade, as needed, equipment, operating procedures, and training (98-006-I-NJ-R02).
- 2. Evaluate pressure relief requirements for all reaction vessels using appropriate technology, such as the Design Institute for Emergency Relief Systems (DIERS)<sup>50</sup> method and test apparatus and upgrade equipment as needed (98-006-I-NJ-R03).
- 3. Evaluate the need for and install, as necessary, devices, such as alarms, added safety instrumentation, and quench or reactor dump systems to safely manage reactive chemical process hazards (98-006-I-NJ-R04).
- 4. Revise operating procedures and training for reactive chemical processes as needed, to include descriptions of the possible consequences of deviations from normal operational limits and steps that should be taken to correct these deviations, including emergency response actions (98-006-I-NJ-R05).

<sup>&</sup>lt;sup>50</sup> DIERS is a consortium of companies, formed in 1976 by the American Institute of Chemical Engineers to develop methods for the design of emergency relief systems to handle runaway reactions. The DIERS group has developed computer programs and a bench-scale test apparatus for assessing the venting requirements of runaway reactions and two-phase flow.

- 5. Implement a program to ensure that deviations from normal operational limits for reactive chemical processes that could have resulted in significant incidents are documented and investigated and necessary safety improvements are implemented (98-006-I-NJ-R06).
- 6. Revise the Yellow 96 Material Safety Data Sheet (MSDS) to show the proper boiling point and National Fire Protection Association reactivity rating. Evaluate the need for and change, as necessary, the MSDSs for other Morton dyes. Communicate the MSDS changes to current and past customers (who may retain inventories of these products) (98-006-I-NJ-R07).

## Occupational Safety and Health Administration (OSHA) and Environmental Protection Agency (EPA)

1. Issue joint guidelines on good practices for handling reactive chemical process hazards (98-006-I-NJ-R08).

Ensure that these guidelines, at a minimum, address the following issues:

- The evaluation of reactive hazards and the consequences of reasonably foreseeable and worst-case deviations from normal operations.
- The importance of reporting and investigating deviations from normal operations.
- The determination of proper design for pressure relief capability, emergency cooling, process controls, alarms, and safety interlocks, as well as other good-practice design features for handling reactive substances.
- The appropriate use of chemical screening techniques such as differential scanning calorimetry.
- 2. Participate in a hazard investigation of reactive chemical process safety conducted by the CSB (98-006-I-NJ-R09).

The objectives of the special investigation will include:

- Determine the frequency and severity of reactive chemical incidents.
- Examine how industry, OSHA, and EPA are currently addressing reactive chemical hazards. Determine the differences, if any, between large/medium/small companies with regard to reactive chemical policies, practices, in-house reactivity research, testing, and process engineering.
- Analyze the effectiveness of industry and OSHA use of the National Fire Protection
   Association Reactivity Rating system for process safety management purposes.
- Develop recommendations for reducing the number and severity of reactive chemical incidents.

American Chemistry Council; Center for Chemical Process Safety (CCPS); Paper, Allied-Industrial, Chemical & Energy Workers International Union (PACE); Synthetic Organic Chemical Manufacturer's Association (SOCMA)

Communicate the findings of this report to your membership (98-006-I-NJ-R10).

# BY THE CHEMICAL SAFETY AND HAZARD INVESTIGATION BOARD

Gerald V. Poje Member

Andrea Kidd Taylor Member

Isadore Rosenthal Member

August 16, 2000

### 9.0 REFERENCES

Barton, J. A., and Nolan, P. F. "Incidents in the Chemical Industry Due to Thermal-Runaway Chemical Reactions, IChemE Symposium Series, No. 115, 1989.

Barton, John and Rogers, Richard. *Chemical Reaction Hazards*, 2<sup>nd</sup> edition, Institution of Chemical Engineers: Rugby, Warwickshire, 1997.

Belke, James C. "Recurring Causes of Recent Chemical Accidents," proceedings of the International Conference and Workshop on Reliability and Risk Management, September 15–18, 1998, page 463.

Center for Chemical Process Safety of the American Institute of Chemical Engineers. *Guidelines for Chemical Reactivity Evaluation and Application to Process Design*, American Institute of Chemical Engineers: New York, 1995.

Center for Chemical Process Safety of the American Institute of Chemical Engineers. *Guidelines for Hazard Evaluation Procedures*, American Institute of Chemical Engineers: New York, 1985.

Center for Chemical Process Safety of the American Institute of Chemical Engineers. *Guidelines for Process Safety in Batch Reaction Systems*, American Institute of Chemical Engineers: New York, 1999.

Center for Chemical Process Safety of the American Institute of Chemical Engineers. *Guidelines for Safe Storage and Handling of Reactive Materials*, American Institute of Chemical Engineers: New York, 1995.

Center for Chemical Process Safety. *Guidelines for Technical Management of Chemical Process Safety*, American Institute of Chemical Engineers: New York, 1989.

Center for Chemical Process Safety of the American Institute of Chemical Engineers. *Inherently Safer Chemical Processes, A Life Cycle Approach*, American Institute of Chemical Engineers: New York, 1996.

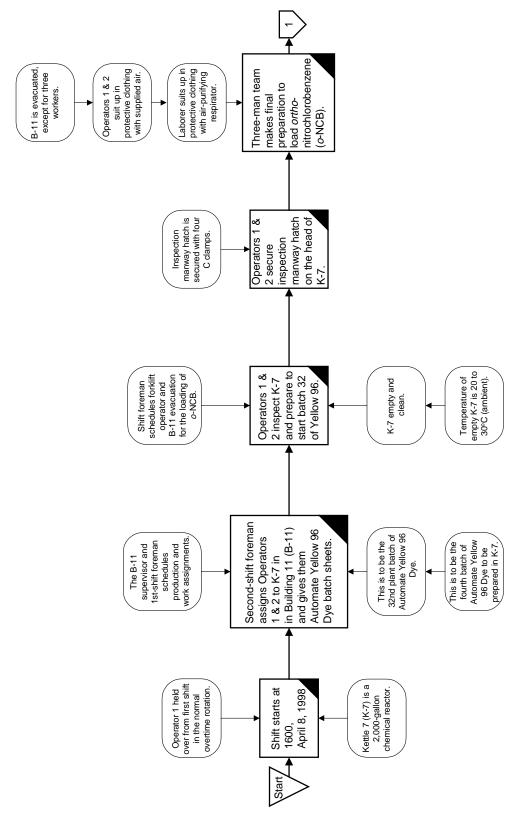
EPA/OSHA Joint Chemical Accident Investigation Report, Napp Technologies, Inc., Lodi, New Jersey, EPA 550-R-97-002, October 1997.

Health and Safety Executive. *Chemical Reaction Hazards and the Risk of Thermal Runaway*, <a href="http://www.open.gov.uk/hse/pubns/indg254.htm">http://www.open.gov.uk/hse/pubns/indg254.htm</a>, 1999.

Health and Safety Executive. "Designing and Operating Safe Chemical Reaction Processes," HSE Books: Norwich U.K., 2000.

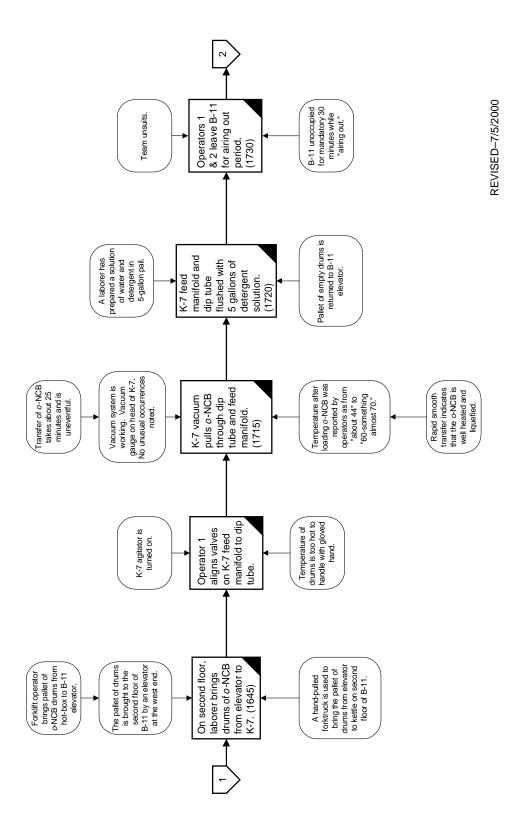
Lees, Frank P. Loss Prevention in the Process Industries; Hazard Identification, Assessment and Control, 2<sup>nd</sup> Edition, Butterworth-Heinemann: Oxford, 1996.

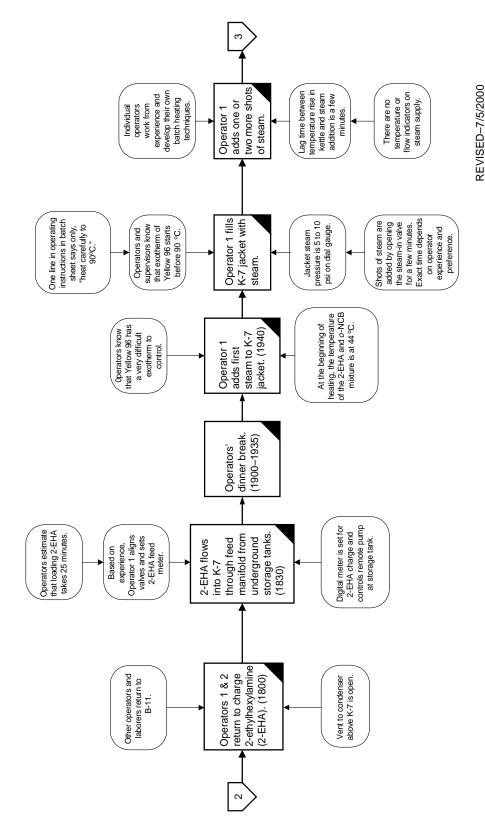
U.S. Environmental Protection Agency. "How to Prevent Runaway Reactions, Case Study: Phenol-Formaldehyde Reaction Hazards," EPA 550-F99-004, August 1999.



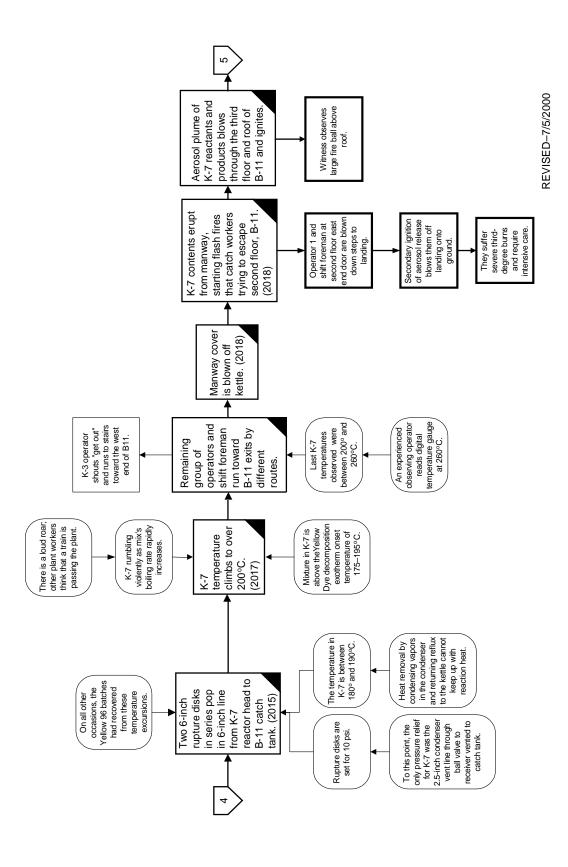
Note: All times are expressed as military time

REVISED-7/5/2000





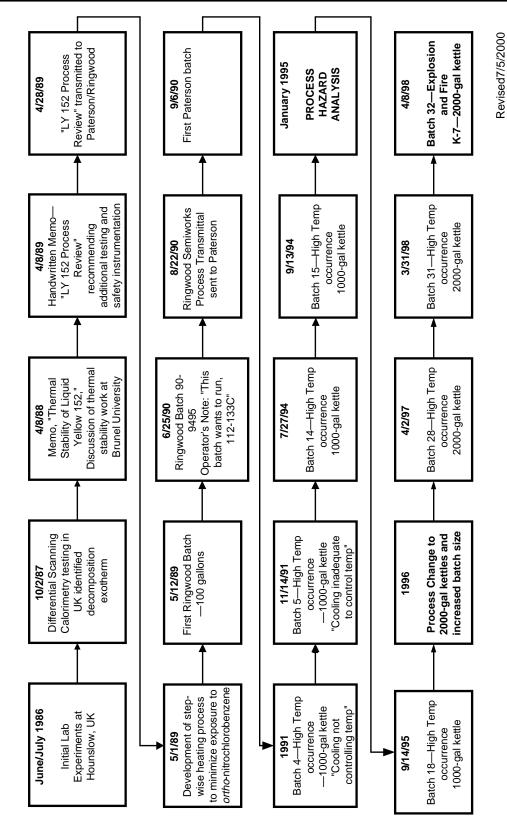
67



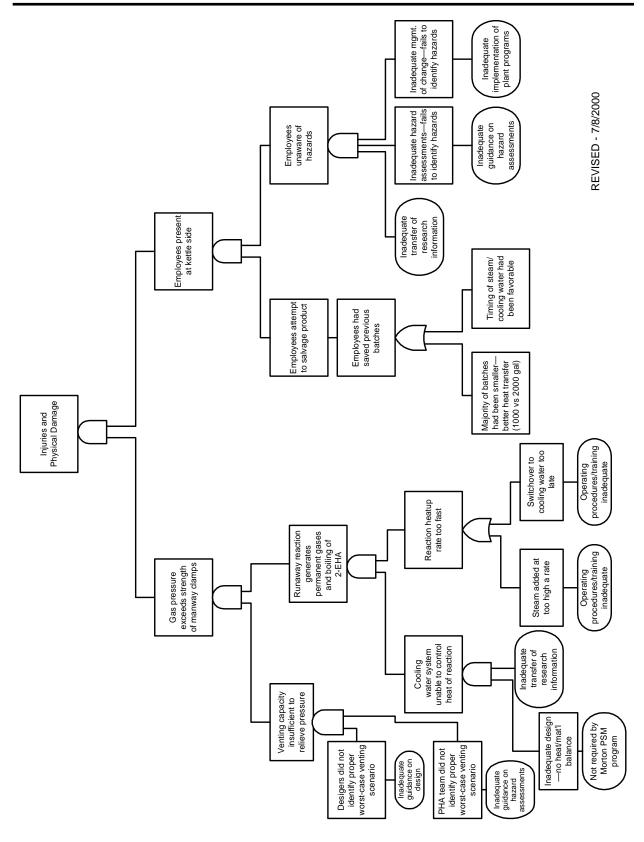
REVISED-7/5/2000

69

## **APPENDIX B: DEVELOPMENT TIMELINE**



# APPENDIX C: ROOT CAUSE ANALYSIS DIAGRAM



## APPENDIX D: MATERIAL SAFETY DATA SHEETS



MATERIAL SAPETY DATA SHEET

Automato Yellow 96 2003 (Amber) 2279-1-4 5/05/98 REFECTIVE: Supermedes: 12/19/96

Page 1

## CHEMICAL PRODUCT AND COMPANY INFORMATION

Product 10: Automate Yellow Ma Semeric Description: Aromatic dyc

Product Car: Colerant

For customer gervice/reconical information, contest Morton Adhemies & Chemical Specialties 100 N. Riverbude Tlack Chicago II. 65606 1596 312 867 7777

MSDS prepared by: Texapology and Regulated Substance Compliance mavid Wienekowski, D A B.7. 100 N. Riverside Plaza Chicago IL 60606 312 807-3422

HAZARD FATINGS		
	HMIS	NFFA
Hool¶h	1	1 1
Fire	1 1	1
Rescrivity	•	٥
1	* = Chronic	

## ChemTrac Emergency 1-800-424-9300

## 2. COMPOSITION/INFORMATION ON INGREDIENTS

Approximate CAS # \* (w/w): COMMON NAME.

See belows 99.5 C.I. Solvent Yollow Non-hazardous and other ingredients Proprietacy: Balance below reportable levels

## 3. BAZARDS IDENTIFICATION

MAY CAUSE DIGESTIVE TRACT TRACTATION. MAY CAUSE EYE EMERGENCY OVERVIEW: IRRITATION. PROLONGED OR REFEATED CONTACT MAY CAUSE SKIN IRRITATION. PROLONGED EXPOSURE MAY CAUSE BYE, NOST, AND RESULKATORY TRACT IRRITATION. Sec. sections J. S. & B.

PRIMARY SOUTHS OF EXPOSURE: Evel Skim

EYE COMPACT: Ray choice slight to mild irritation.

SKIN CONTACT: Problemed or repeated contact boy Cooks in the Cold

IMEMIATION (Breathing). Can be irritating to eyes, note, and respiratory tract [ollowing projected exposure.

ingestion (swallowing): Freithding to the mouth, throat, and stampely

TARGET ORGANS/CHRONEC EFFECTS: Eyes

CONDITIONS AGGRAVATED BY EXPOSURE: Exposure to this product is not expected to contribute, worsen or aggravate any pro-existing medical cunditions.

Monan International, Inc., 100 North Rivernile Plaza, Checapo, 11, 69606-1598 3128607-2000

penzonamine, N-(2-ethylhexyl)-2-mitro (CAS No.: 85117-36-2).



## MATERIAL SAFETY DATA SHEET

Automate Yellow 96 MBDS Number: 1279-1-4 Xffective: 5/95/98 Supersedes: 13/18/98

Page 2

CARCINOS CARCILITA

C. I. Bolten M-110W

A0018 1ARC STF 088A No. 96 SO N:

#### 4. FIRST AID MEASURES

gyp companies two-discrety times eyes with precisy of whose for at least the eigens as Get wedges, attention of precisation persists

SKIR CONTACT: Tuned.ately flock with water. Server combaminated clothing and shoes that desired attention of improve because . Professionally wash clothing and stone before relate.

INHALATION (Streathing). Remove to from air. If symptoms develop, seek immediate medical arrestion. If not breathing, sive attitional respiration.

INSESTIGE (smallowing): Seek regical according. Immediately induce verifies, as directed by medical personnel. Never give anything by mostly to an unconscious persons.

NOTES TO MERCICIANS: Treatment should be directed at preventing absorption, administrating to symptoms (i) they occurs, and providing supportive therapy.

#### 5. FIRE FIGHTING METHODS:

Flash Point. : > 2008 48.47 Method., ,.... Satuflash Closed Cuptexplosive Emiss LEL(%) For Determined UEL(V) Not Determined Autoignificat.: Not Determined

MAZARDOUS COMBINSTION AND DECOMPOSITION PRODUCTS: Smoke, sect, and toxic/irritating fames like., carbon dioxide, carbon monoxide, ctc.). Oxiden of nitrogen.

PIRS AND Explaision HAZEADS: During a tire, irritating and highly toxic games may be generated decimal combination or decomposition.

EXTINGUISHING MEDIA: SHALL FIRES: Bry chemical, carbon dioxide, water upray, or foat. LARGE FIRES: Water spray, Eng. or alcohol load.

FIRS PIGHTIMS PROCESSERS/FOUIDPENT: Fire fighters and others who may be exposed to the products of combination rhould be equipped with NICSH approved positive processor self-contained breathing appearatus (SCBA) and talk processors whealthing.

## 6. ACCIDENTAL RELEASE MEASURES

EVACUATION (solute argued arous, keep evancessary and any) (order pass and) from eatering.

CONTAINMENT: Safety step discharge. Contain material, as necessary, with a dike of Partier. Step material from contaminating smil, or from entering seeping or hodies of water.

COLLECTION AND DISPUSAL. Stop discharge, if make to do so. Use proper protection equipment. Ower spills with absorbent clay or pawdust and place in closed chemical waste containers. Dispose of according to applicable local, state and federal regulations.



## MATERIAL SAPETY DATA SHEET

Automate Yellow 96 Nomes Number: 2279:1 4 Effective: 5/05/98 Supersedom: 12/12/26

Page 3

REPORTING: Spills of this material in excess of a components's Py must be reported to the Mational Response Conter II-800-824 8802) and to the appropriate state and local emergency response sourcestons. No regulated ingredients.

## 7. RANDLING AND STORAGE

STORAGE CONDITIONS: Store to cool, div. web' MOSCOLATES Diver

 ${\tt TRANSFER}$ . No special precautions are negative, follow qual-monder at any and handling practices.

PERSONAL HYGIENE: Wash theroushly after handling, especially entere esting, drinking, smoking, and doing restroom tabilities. Wash commissioned engine facishield, and gloves. Professionally launcer contaminate interhibit betweeness.

EMPTY CONTAINER SESCRIPTIONS: Attention! This container can be hazardous when empty. Follow label warmings even after container in empty-distance empty containers may return product residues. Do not recent empty container will house professional cleaning for food, clothing, or products for human or animal consumption or where skin contact can occur.

## 8. EXPOSURE CONTROLS/PERSONAL PROTECTION

### EXPOSURE GUIDELINES:

ADGIH - TLV - No regulated ingredients.

OSHA - PER - No regulated ingredients.

gmgingExING CONTROLS/VENTILATION: Local exhaust ventilation is reconsended when vapors, mists, or dunts can be released.

EYE PROTECTION: Wear chemical splosh goggles on mafety glasses with made shields.

SKIN PROTECTION. Wear protective c)othing and appropriate impervious gloves Secaper a variety of protective gloves exist, consult glove familiantumes to determine the proper type for a specific operation.

RESPIRATORY PROTECTION: Wear KIGSE/MSHA-approved equipment. Determine the appropriate type by consulting the respirator manufactures. High aircorne concentrations may necessitate the use of solt contained breathing apparaism (SCBA) by a mapplied air respirator. Respiratory protection programs and in compliance with 29 CFR 1910.734.

## 9. PHYSICAL AND CHEMICAL PROPERTIES

Appearance... Dark Gdei... Dily
Physical State Liquid Salchility... Incoluble
pH ..... Not Applicable Holling Point: 212F 1900
VOC Material.: Not Determined Specific Gryty: 1.02

\$Non-Vol (w/w) .: 100

sorm: The physical data prosented above are typical values and should not be construed as a specification.

## 10. STABILITY AND REACTIVITY

Morton International, Inc., 100 North Revenue Plaza, Chicago, 11, 60005-1598 112:807-2000



## MATERIAL SAFETY DATA SREET

Automate Yellow 96 MBDS Mumber: 2219-2-4 1/05/98 Effective: Supernedes: 12/18/96

Page

CHEMICAL CIABILITY: Stands under notewal conditions of use.

HAZARDOUG FOLYMERIZATION - 8111 out room.

CONTITUENS TO AVOID 1 Not applicable

INCOMPACIONATE WITH COMER MALERIANS: Oxidozeso.

## 11. TOXICTLY INFORMATION

COMPONENTS.

C. F. Brisent Yellow May supply readstrain content to the eyes and/or akin.

## 12. ECOLOGICAL INFORMATION

No data are available on this product

## 13. DISPOSAL CONSIDERATIONS

DISPOSABLE Dispuse to successance with all local, state, and federal requiations.

Foderal regulations may apply to empty container. State GENERAL CTATEMENTS: and/or input requiations may be difficient.

GENERAL RECOMMENDATIONS. Of the methods of disposal currently available, it is recommended that an alternative be selected according to the following order of preference, based upon environmental acceptability: (1) recycle or rework, if feasible: (2) incinerate at an authorized facility; or (3) treat at an acceptable waste treatment facility.

SPECIAL INSTRUCTIONS: By ware to contact the appropriate government environmental agencies if further guidance is required.

## 14. TRANSPORT INFORMATION

Weight (1b) Shipping Name Non-regulated 49 CFR LATA IMO

por Label. .. - Not applicable DOT Labers No. . : 1724

NN/NA (d Kum... Rot Applicable WERGS Gabel ... F704

## 15. REGULATORY INFORMATION

## FEDERAL:

This product is easy, describing hazardous under the ONBA Edzard characteristication Standard (CP CFR 1900):

Section Vitysia - Haward Categorien: BARA Title 111

N. Sure Edzard N. Sudden Rolomso of Pressure Hazard

N Reactivity Hazard
Y Immediate (actor) Health Hazard
N- Delayed (chronic) Health Hazard

Ozone-Depleting Chemicals - No regulated ingredients.

Morton International, Inc., 100 North Kharade Maza, Chicago, II. 60805.1598 112/907-7000



## MATERIAL SAFETY DATA SHEET

Automate Yellow 96 Home Hember: 2279-1-4 Effective: 5/05/98 Rupersades: 12/18/96

Радо Б

SARA Serfices 302 Extremely Enzardous Mat . No coquiated ingressions

SAPA Regions (1) Tokic Chemicals - No regulated indicedients.

STATE PICKT TO KNOW.

Pernsylvania New Gersey R 7 S C.I. Solvent Yellow Non hazardous trade secret apprehient(s)

Bally sale 45.4 Propositiony 485 and

California - California propositions CS - No regulated incred Fath.

CDNΣG - № data available.

CANADA:

This is a feorerolled predect under the Canadian Workslade Howeldows Malesials information System (MEMIS).

Class D Division 7 Sub-division B

CEPA - NPRI - No regulated impredients.

Canadian Chemical Inventory

Domestic Substance Fast Listed.

## 16. OTHER INFORMATION

USERS RESPONSIBILITY: A bulletin such as this cannot be expected to cover all possible individual situations. As the user has the responsibility to provide a safe workplace, all acpects of an individual operation should be examined to determine it, or where, precontions - in addition to those described herein are required. Any health hazard and safety information berein should be passed on to your contomorp or employees, as the case may be.

DISCLAIMER OF LIABILITY: The information contained herein is, to the best of our knowledge and belief, accurate. However, since the conditions of handling and use are beyond our control, we make an guarantee of results, and assume no liability for deracco incurred by use of this material. All chemicals may present unknown health hazards and should be used with caution. Although certain hazards are described herein, we cannot guarantee that these are the only hazards which exist. Final determination of suitability of the chemical is the sole responsibility of the user. No representations or warranties, either expressed or implied, of merchantatility, fitness for a particular purpose or any other solute are made hereunder with respect to the information contained herein or the chemical to which the information refers. It is the responsibility of the user to comply with all applicable federal, state and local laws and requisitions.

End of Material Safety Data Sheet



## Material Safety Data Sheet



Applied Clumistry, Creative Solutions

1. CHEMICAL PRODUCT AND COMPANY IDENTIFICATION

PRODUCT NAME:

ORTHO-NITROCHLOROBENZENE

MSDS \*\* raber

00008733

Oate: August 4, 4901.

Chemical Name:

Benzene, 1-chicco-2-nitro

Synoxyms:

ONCB, o-nitrochlorobonzono, ortho-atticcontinebenzene, OCNB

SOLUTIA INC., 10300 OLIVE BOULEVARD, P.O. BOX 66760, ST, LOUIS, MO 63166-6760

FOR CHEMICAL EMERGENCY, SPILL, LEAK, FIRE, EXPOSURE, OR ACCIDENT Call CHEMITREC - Day or Night - 1-800-424-9300 Toll tree in the continental U.S., Hawaii, Puerto Rico, Cenada, Alaska, or Virgin Islands. For calls originating elsewhere: 703-527-3887 (collect calls accepted)

For additional non-emergency information, call: \$14-674-6661

2. COMPOSITIONINFORMATION ON INGREDIENTS

Correconent

o-nitrochioroberizene

CAS No. 88-73-3 % by weight. 99.0 - 100

## 3. HAZAROS IDENTIFICATION

## EMERGENCY OVERVIEW

Appearance and Odor: yellow ody-solid with a sweet aromatic odor.

## WARNING STATEMENTS

## DANGERI

MAY BE FATAL IF SWALLOWED, INHAURO OR ABSORBED THROUGH SKIN.
CAUSES METHEMOGLOBINEMIA, DECREASING DXYGEN IN BLOOD

## POYENTIAL HEALTH EFFECTS

Likely Roules of Exposure: skin contact and inhalation

This product is HAZARDOUS by all routes of exposure. Exposure to this product should be lightly controlled this product has a high potential to cause changes in the blood calls which decrease the exygen-carrying capacity of the blood. This condition is call mathemoglobinemia. As the condition progresses, exygen deficiency increases (cyanesis occurs), producing possible headaches, weakness, kritability, drowskiess, shouldess of breath and unconsciousness. The appearance of methemoglobinemia may be delayed 6 to 12 hours after exposure.

EYE CONTACT: This product is no more than slightly inflating to the eye based on toxicity tests.

SKIN CONTACT: This product may be tatal if absorbed through the skin. This product is no more than slightly limitating to the skin based on toxicity tests.

INSALATION: This product may be fatal if inhaled.

INGESTION: This product may be fatal if swallowed

Refer to Section 11 for toxicological information.

## 4. FIRST AID MERSONIA

## POISON: GET MEDICAL ATTENTION. CONTACT A POISON CONTROL CENTER.

Get patients to fresh air. Remove contaminated clothing but keep patient warm. Start decentamination and indicated treatment immediately. Rescuers must use care to prevent contact with the material.

IF IN EYES OR ON SKIN, Immediately flush with plenty of water for at least 15 minutes white removing contaminated clothing and shoes. As soon as available, wash skin thoroughly with scap and water. Wash clothing thoroughly before reuse. Destroy contaminated shoes.

• If RGIALED, remove to fresh eir, if not breathing, give artificial respiration. If breathing is difficult, give oxygen.

IF SWALLOWED, do NOT induce voraling. Rines mouth with water. Get medical attention. Contact a Poison. Contact a Poison. Contact a Poison.

NOTE TO PitYSICIANS: Call a Poison Control Center for guidance. If absorbed, this product may cause methemoglobinomia which roduces oxygen carrying capacity of blood. Methemoglobin spontaneously but slowly reverts to homoglobin after termination of exposure. Asymptomatic patients with methemoglobin levels under 30% generally respond to bed rest, oxygen, and supportive care. Potients with tymptoms or with methemoglobin greater than 30% may also respond to intravenous injection of motivison blue. See package insert for indications, dosage, and precautions. Repeat methemoglobin level one to two hours after untidote to assess response. Thereugh cleansing of contaminated skin, nails, and hair is assential to prevent continued absorption and methemoglobin formation.

## 5. FIRE FIGHTING MEASURES.

FLASH POINT: 261 degrees F (\$27 degrees C)

METHOD: Cleveland Open Cup.

HAZAROOUS PRODUCTS OF COMBUSTION: Curbon monoxide (CO), carbon dioxide (CO<sub>2</sub>), hydrogen chloride (HOI), paides of nitrogen, soot, smoke and chlorides.

EXTINGUISHING MEDIA: In case of fire, use water spray (log), fearn, dry chemical, or CO2.

Pege 3 of 7 August 4, 1995

UNUSUAL FIRE AND EXPLOSION HAZARDS: None known.

PIRE FIGHTING EQUIPMENT: Fixe lighters and others exposed to products of compustion should wear sellcontained breathing apparatus. Equipment should be thoroughly decontaminated after use

## 6 ACCIDENTAL RELEASE MEASURES.

Keep people away. Keep upwind. Shut off leak if without risk. If necessary to enter spill area, wear self-contained breathing apparatus and full protective clothing including boots. Dike to confine equid unit seed Vacuum liquid or shovel solid into dry, dean containers. Keep out of sewers, water sheds, and waterways. If not possible, notify pollution control authorities promptly.

Refer to Section 13 for exposal information and Section 15 for reportable quantity information.

#### 7 MANIPUNG AND STORAGE.

#### Hancling:

Do not get in eyes, on slort, or on decling,

Do not breathe vapor.

Do not taste or swallow.

Koep container dosed.

Lise only with adequate ventilation or wear a suitable respirator.

Wash thoroughly ofter handling.

Emplied container retains vapor and product residue. Observe all tabelled sale-guards until container is destroyed.

Refer to Section 13 for product and container disposal.

## Storege:

Store in a cool, well ventilated place away from foodstuffs, reducing agents, acids and strong exidizing agents.

## EXPOSURE CONTROLS/PERSONAL PROTECTION

EYE PROTECTION: This exeduct does not cause algorificant eye initiation or eye texicity requiring special protection. Use good industrial practice to avoid eye contact.

SKIN PROTECTION: This product may be absorbed through the skin causing methemoglebinemia. Care must be taken to prevent skin contact. Wear chemical resistant gloves and boots, and protective long sleeved docting when there is potential for skin contact. If hendled as a liquid, wear a face shield and chemical resistant apron when splashing is blody. Wash contaminated skin immediately and thoroughly with soap and water. Launder contaminated clothing and clean protective equipment before rouse. Provide a safety shower at any location where skin contact cart occur. Wash thoroughly after liandling.

RESPIRATORY PROTECTION: Avoid breathing dust, vapor, and mist. Use NKOSH/MSHA approved respiratory protection equipment (full facepiece recommended) when airborne exposure is excessive. If used, full facepiece replaces need for face shield. Consult respirator manufacturer to determine appropriate type equipment for given application. Observe respirator use limitations specified by NIOSH/MSHA or the manufacturer. Respiratory protection programs must comply with 29 CFR 1910.134.

Pego 4 of 7 August 4, 1998

VENTILATION: Provide natural or mechanical ventilation to minimize exposure. If practical, use local mechanical exhaust yentilation at sources of air contamination such as open process equipment.

AIRBORNE EXPOSURE LIMITS:

 OSHA PEL None established ACG/H.ILY None established

\* Solutio has adopted an internal exposure guideling of 1 mg/m³, 8-hour time-weighted average. Skin for this product. Skin notation means that skin absorption of this material may add to the overall exposure. Avoid skin obtained

#### 9 PHYSICAL AND CHEMICAL PROPERTIES.

Chemical Formula:

CJA, CINC,

Appearance:

Ottor:

Yellow, oby solid Sweet nitro odor

Bolling Point @ 760 mm Hg.

246 degrees C

Metting Point:

31.5 degrees C

Vepor Pressure: Viscosity: 0.4 mm Hg @ 25 degrees C 1.084 cps @ 100 degrees C

Specific Gradity:

1.351 @ 25/15.5 degrees C

Specific Gravity: Solubility in Water:

0.028 % by wt. @ 20 degrees C

Vacor density:

5.44 (alr = 1)

NOTE: These physical data are typical values based on material tosted but may very from sample to sample. Typical values should not be construed as a guaranteed analysis of any specific lot or as specifications for the product.

## 10. STABILITY AND REACTIVITY

STABILITY: Product is stable under normal conditions of storage and handling.

MATERIALS TO AVOID: Sirong extiking agents; sixels; reducing egents.

CONDITIONS TO AVOID: Long term storage in steel @ 140 degrees C darkens this product.

HAZARDOUS DECOMPOSITION PRODUCTS: Decomposition starts at 283 degrees C.

HAZARDOUS POLYMERIZATION: Does not occur.

## 11. TOXICOLOGICAL INFORMATION

NOTE: Numan experience has shown that man is much more sensitive to methomographismic caused by these type of compounds than the ratior the rabbit.

Solutia Material Sefety Data Sheet ORTHO-NITROCHLOROBENZENE MSDS No.: 00008733

. Page 6 of 7 August 4, 1998

Data from Solutia single-dose (ecute) animal studies with this material are given below.

Oral LD50 -Dermal LD50 - Ştightly Texic Moderatety Toxic (Rail 560 mg/kg) (Rabbil 400 mg/kg)

Eye Imtation -Skin Imtation - Slightly finitating |

(Rebbit (FHSA) 4.1 on a scale of 110.0) (Rebbit (FHSA) 0.0 on a scale of 8.0)

Rats were exposed by Mislation to this product's vapor at concentrations of 10, 30 or 60 mg/m3 for 6 hours/day, 5 days/week for four weeks. An increase in blood methenoglobin levels and 9 decrease in hemoglobin, hematocard and red blood ce<sup>§</sup> count values were noted at the mio- and high-concentration groups. Mean spleen and twer weights were also elevated in the mid- and high-exposure groups. Microscopic changes observed in the spleen included extramedullary trematopoiesis in the mid- and high exposure groups and an increase in hemosiderasis at all exposure levels.

This product in com oil was administered by gavage to female rats at desages of 0, 25, 75 or 150 srg/tg/day on days 5 through 15 of gestation. A second, satellite study was conducted in which rats received either 100 mg/kg in com oil or com oil (control) on a comparable regimen. Due to significant maternal todotly and mortality at 150 mg/kg, no fetal evaluations were performed at this desage. No teralogenic, embryofoide or fatotoide effects were observed at 60sages of 100 mg/kg or less. Reduced maternal body weight gain and/or food consumption were noted at 75 and 150 mg/kg/day.

No mutagenic or genotoxic potential was observed in an in vitro Chinese hamster grary (CHO) cell point mutation assay or in a rat hopotocyte primary cultura/DNA repair assay. Studies in the scientific literature report both positive and negative results in microbial mutagenticity assays with <u>Salmonetia hyphymerism</u> strains. This product has also been reported to cause DNA damage in liver and kidney cells of mice after a single intrapertionest cosage of 60 mg/kg. Another group of investigators reported that this product did not induce sex-linked recessive lethal mutations in <u>Drosophila</u>. Following oral administration of this product to rabbits, the major uninary metabolics were identified as ortho-nitroanitine and conjugates of 3-antino-4-chlorophenet, 4-amino-3-chlorophenet and 3-chloro-4-nitroanitine.

## 12. ECOLOGICAL INFORMATION

The following data have been classified using the criteria adopted by the European Economic Community (EEC) for aquatic organism toxicity. A legend sunvhadzing the classification scheme appears below

Invertebrate: Warmwater fish: 46-hr LC50 <u>Daphnia magna:</u> 96-hr Bluegill sunfish

41 mg/l, Harmful >10 mg/l, Harmful

## Solutia Meterial Satety Oata Sheet ORTHO-NITROCHLOROBENZENE MSDS No. 50088733

Page 6 of 7 8ucred 3, 1998

Coldwater fish.

96 to Rainbow trout

7.9 mg/l, Texto

Algae:

96-hr EC50 Scenedesmus subspicatus 165-477 mg/k; Practically rentaxio

The results of biodegradation tests suggest that this material would be slow to resistant to biodegradation.

Legend for Aquatic Organism Toxicity (Journal of the European Communities, Annex VIII A., Section 5.2.1)

Values	Classifications
LC50 or EC50 < or = 1.0 mg/L	Very Yourc
LC50 or EC50 > 1.0 mg/L and < or ≠ 10 mg/L	Toxic
LC50 or EC50 > 10 mg/L and < or = 100 mg/L	Hamplul
LC50 or EC50 > 100 mg/L	Practically Nontoxic

## 13. DISPOSAL CONSIDERATIONS

Product Disposal:

This material when discarded is not a hazordous waste as that term is defined by the Resource, Conservation and Recovery Act (RCRA), 40 CFR 261. Dispose of by incineration or recycle in eccordance with focal, state and federal regulations. Consult your etioney or appropriate regulatory officials for information on such disposel.

This product should not be dumped, spilled, drised or washed into sowers or public waterways.

Container Obspessit:

Solutia recommends that emptiod containors to disposed of using the best available technology (incheretion). Dispose of containers in accordance with local, state and federal regulations. Solutia does NOT recommend these containers be reused for any service.

## 14. TRANSPORT INFORMATION

The data provided in this section is for information only. Please apply the appropriate regulations to properly classify your shipment for transportation.

US DOT Classification.

Chloronitrobenzenes, 6.5, UN\$578, III

US DOT Label:

POISON

IMDG Coce:

See US DOT

IATA/ICAQ:

Sec US DOT

## 15 REGULATORY INFORMATION

TSCA inventory: Listed.

Page 7 of 7 August 4, 1998

SARA Hazard Noblication

Hazard Categories Under Title III Rules (40 CFR 370). Immediate, delayed Section 302 Extremely Hazardous Substancos: Not Applicable

Section 313 Texic Chemical(s): Not Applicable

CERCLA Reportable Quantity: Not Applicable

Catternia Proposition 65: Not Applicable

This product is considered a trazardous elemical unider OSHA.

Refer to Section 13 for RCRA diassification.

16 OTHER INFORMATION.

Reason (or revision): Routine review and company name change to Solutia. Superseded MSOS dated 01/08/96

Solutia™ to a trademark of Solutia Inc.
Responsible Core® is a registered trademark of the Chemical Manufacturers Association

Although the Information and recommendations set forth herein (horokafter "information") are presented in good (alth and believed to be correct as of the date hereof, Souris Inc. makes no representations as to the completeness or accuracy thereof. Information is supplied upon the condition that the persons receiving same will make their own determination as to its suitability for their purposes prior to use. In no event will Solutia Inc. be responsible for damages of any nature whelsoever resulting from the use of or retisance upon information. NO REPRESENTATIONS OR WARRANTIES, EITHER EXPRESS OR IMPLIED, OF MERCHANTABILITY, FITNESS FOR A PARTICULAR PURPOSE OR OF ANY OTHER NATURE ARE MADE HEREUNDER WITH RESPECT TO UNFORMATION OR THE PRODUCT TO WHICH INFORMATION REFERS.

Ortno-Nitrochlorobenzene,896(2).60c

# Celanese

A marrier of the Rangest Corpus

Product Name: 2-ETHYLHEXYLAMINE

Product Code: 627011 MSD5 Humber : 140 Version Date: 07/07/1997

Page 1 of 9

## Material Safety Data Sheet

Profidence Adv Zing 1981 Edd and PS readings by a little to

------ 1. CHEMICAL PRODUCT and COMPANY IDENTIFICATION ---------

Product Name: 2-ETHYLHEXYLARINE

Product Code: 627011 MSDS Number : 140

CHEN, \_\_ 3 DIVISION / CELAMESE, LTD.

1601 W. LBJ PREEWAY

PO BOX 81900S

DALLAS, TX 753819005

USA

TRANSPORTATION PRERGENCY PROME

NUMBER (24 HOURS/DAY):

Outside USA, call\*....202 483 7617.

\*collect calls accepted

## --- 2. COMPOSITION / INFORMATION on INGREDIENTS ------

COMPOSEST

2-ENGYLHERYLAKINE \*

2-ETHYLHEXANOL \*

\*OSBA hazardous according to 29 CFR 1910.1200

106-75-6

CAS ROBER

984

104-76-7 .5%

## ------- 3. HAZARDS (DENTIFICATION —

#### EMERCENCY CVERVIEW

2-Ethylbexylamine is a clear to pale yellow liquid with an ammonia-like odor.

Combustible liquid and vapor (fp: 138 F, TOC) Vapor is beavier than air and can travel considerable distance to a source of ignition and flash back In a confined space, overpressutization and container failure could result

## POTENTIAL HEALTH EFFECTS

## ROOTES OF EXPOSURE

Skin, eyes, impolation, ingestion.

DK U.C., CHEMTREC - 34 HUS/DAY CHEMTRE, 26 HUS/DAT (2:10 AK TO 4:15 PK, CET)



#### a member of the Housest Course

Product Name: 2-ETHYLHEKYLANINE

Product Code: 62701) MSDS Humber: 140

Version Date: 07/07/1997

Page 2 of 9

Anness - section introduced in the section - 12 days

## --------- 3. HAZARDS IDENTIFICATION (Continued) --------

#### INCEDIATE EFFECTS

#### GRIN:

Liquid can cause severe skin offects, including burns and skin corresion.

## EYES:

Contact with liquid can be corrusive to the eyes, resulting in irreversible damage. Contact with vapor can cause eye irritation. Contact with excessive vapors may cause transient visual disturbances observed by mildly blurred vision and a blue-gray discolorization of eight. This effect is commonly reffered to as blue haze, or halo vision, with halo vision getting its name from the appearance of a halo when looking at light sources. These effects are due to mild corneal irritation and edema and normally disappear several hours after exposure ceases.

#### INHALATION:

Can cause irritation of the respiratory system. Exposure symptoms may include coupling, chest pain, breathing difficulty, lose of muscle coordination, headache, dizziness and nauses. Can cause pulmonary edems (accumulation of fluids in the lungs); signs and symptoms can be delayed for several hours.

## THUESTION:

Hay cause irritation or burns of the mouth, throat, stomach and esophagus. Hay cause nausea, vomiting and diarrhea.

## MEDICAL CONDITIONS AGGRAVATED BY EXPOSURE:

Significant exposure to this chemical may adversely affect people with chronic disease of the respiratory system and skin. May provoke asthmatic response in persons with asthmat who are particularly sensitive to respiratory itritants.

FOR FURTHER INFORMATION, SEE!

Section 4 - First Aid Measures

Section 5 - Fire Fighting Measures

Section 6 - Accidental Release Measures

Section B - Exposure Controls/Personal Protection

Section 9 - Physical and Chemical Properties

Section 10 - Stability and Reactivity

TI TRANSPORTATION DEPOSITY (400) 624 9	100 IN 0.5., CHINTELE - 16 HALFEAT
PRODUCT ENGINEERINGT (800) 835 9	215 CHARESE, 24 MAS/DAY
MCCOCT DIFFERONTION:(572) 443 (	1000 (Te20 AN TO 4:15 PM. CET)



A marabo of the Korchet Grane

Produces - Age 27mg 1841 1 24 a at PR PSL PSP NV - 13 CM

Product Name: 2-ETHYLREXYLAMINE

Product Code: 627011 MSDS Number : 140

Version Dete: 07/07/1997

Page 3 of 5

## ——— 4. FIRST AID MEASURES -----

#### SKIN:

For 15 minutes, wash with large amounts of 5% acetic acid (aqueous), elternating with soap and water. The acetic acid solution may be discontinued once the stickiness is gone in all cases, plain water rinsing for 5 minutes is the final step. Significant signs of irritation should be seen by a physician.

## ETES:

Flush eyes with water (or at least 15 minutes. Contect a physician immediately.

#### IRBALATION:

Remove patient from contaminated area. If breathing has stopped, give ertificial respiration, then oxygen if needed. Contact a physician immediately.

#### DECEMBER 1

Partient abould be made to drink large quantities of water. Do not induce vomiting. Contact a physician immediately.

## MOTE TO PHIRICIANS:

Treat as an alkaline substance (similar to assould) .

## ------ 5. FIRE FIGHTING MEASURES ----

#### PLASOCALE PROPERTIES

FLASHPOINT CLOSED CU: 127 F (S3 C)

UPPER EXPLOSIVE LMT : 10.8 PER

In air by volume

LOWER EXPLOSIVE LMT : 0.67 PER

in mir by volume

AUTOIGNITION TEMP : 496 F (258 C)

## RAZARDOUS PRODUCTS OF COMBUSTION:

In the presence of sufficient oxygen, combustion may produce oxides of nitrogen and carbon dioxide. Nitrogen oxide can react with water to produce nitric oxid. Combustion under oxygen starved conditions may produce numerous taxic products including carbon monoxide, cyanides and nitrijes.

T TRANSPORTATION DESIGNATION:.....(400) 424 \$200 DR U.S., CHEMITAL - 24 MAR/DAT PRODUCT DESCRIPTION:.......(800) 435 5295 CHEARER, 24 MAR/DAT PRODUCT DESCRIPTION:.........(972) 467 4000 (7:30 AM TO 4:15 PM, CRT)



A people of the Headan Grays

Produce Name: 2-ETHYLKEXYLAHINE

Product Code: 627011 MSDS Number : 140

Version Date: 07/07/1997

Page 4 of 9

Annu date - Add 20mg 1867 4 M and PS 1954 F CONT - 3 4 (40)

## ----- 5. FIRE FIGHTING MEASURES (Continued) -

#### EXTINGUISHING MEDIA:

Use cortion dioxide or dry chemical for small fires; Alesha). Lype aqueous film-terming test or water approx for large fires. Water may be ineffective but should be said to cost fire-expected attractures and vescels.

#### FIRE FIGHTING INSTRUCTIONS:

If potential for exposure ... : sor products of combustion exists, wear complete personal protective equipment, including self-contained breathing apparatus with (ull facepiece operated in pressure demand or other positive pressure mode. Use water spray to cool fire-exposed structures and vessels. Katerial creates a special baserd because it floats on water.

## ---- 6. ACCIDENTAL RELEASE MEASURES -----

Eliminate ignition sources. Avoid eye or skin contact; sec 'Section's - Exposure Controls/Personal Protection' for respirator information. Place leaking containers in well-wentilated area with spill containment. If fire potential exists, blanket spill with alcohol-type aqueous film-forming foam or use water spray to disperse vapore. Contain spill to facilitate clean-up. Clean-up methods may include absorbent materials, vacuum truck, etc. Avoid runoff into storm sewers and ditches which lead to natural waterways.

Call the National Response Center (800 424 8802) if the quantity (of any component) spilled is equal to or greater than the reportable quantity (RQ) under CERCLA "Superfund": 100 kg/day.

For more information, see "Section 15 - Regulatory Information".



A marrier of the Kernine Com-

And date - Ady 22ml, 1987 E 16 a 16, 4% Place PACHY is a 4 finite

Product Name: 2-ETHYLHEXYLANINE

Product Code: 627011 MSDS Number : 140

Version Dete: 07/07/1997

Page 5 of 9

## — 7. HANDLING and STORAGE —

## ---- 8. EXPOSURE CONTROLS / PERSONAL PROTECTION ---

## ENGINEERING CONTROLS:

General or dilution ventilation is frequently insufficient as the sole means of controlling employee exposure. Local ventilation is usually preferred.

## PROTECTIVE DUVINGNI

A sofety shower and eye both should be readily available.

#### CKINI

For operations where spills or splashing can occur, use chemical protective clothing, including gloves (neoprene or rubber) and boots.

#### EYES :

Chemical selety goggles.

#### INDMLATION:

Based on contamination level and working limits of the respirator, use a respirator approved by MIOSH/MSRA (the following are the min) mum recommended equipment).

>- 10 and <- 100 ppm - Air-purifying respirator with full facepaces and organic vapor cartridge(\*) or eir-purifying full facepaces respirator with an organic Vapor canister or a full facepace powered air-purifying respirator fitted with organic vapor cartridge(s).

TO TRANSPORTATION DODGETY:......(400) 426 9100 TH U.S., CHEMTREE - 76 KME/MAX PRODUCT DODGETY:...............(800) 426 925 CELANGER, 34 MES/DAT TRODGET DOGGETY:................(972) 443 4000 (7130 Jm TD 4:15 BM, C82)



A mornior of the Heapter Group

Product Name: 2-ETHYLHEXYLAMINE

Product Code: 627011 MSDS Number: 140

Version Date: 07/07/1997

Page 6 08 9

Pre- 100 - 44 Eles 1001 E 15 cm PS PSE PD 10 - 16 Eles

## INHALATION: (Continued)

> 100 and < 1000 ppm - Positive-pressure full facepiece supplied-air respirator, or continuous-flow full facepiece supplied-air respirator.

v. 1000 ppm or unknown concentration (such as in emergencies) · Positive-pressure self-contained breathing apporatus with full facepiece. Positive-pressure supplied-air respirator with full facepiece equipped with an auxiliary n-\*\*\*\*ve-pressure self-contained-breathing-appointur-escape system.

#### EXPOSURE COIDELINES:

No OSHA PEL or ACCIH TLV has been established.

Immediately Dangerous to tife or Health (NDLK) level: No value established.

## — 9. PHYSICAL and CHEMICAL PROPERTIES -----

APPEARANCE : Clear to pale yellow liquid.

QOOR | Ammonia-like oder.

PRYSICAL STATE : Liquid.

VAPOR PRESSURE : 1.2 MEG

9 20 deg C.

VAPOR DENSITY : 4.46

Calculated.

BOILING POINT 169.0 C (3)6.2 F)
FREEZING POINT 1-70.0 C (-94.0 F)
SOLUBILITY : Nearly insoluble.

SPECIFIC GRAVITY : 0.792

 $H2O = 1 \ Q \ 20/20 \ deg \ C.$ 

EVAPORATION RATE : No information.

♦ VOLATILES : 100.0 PER

by volume.

HOLECULAR MEIGHT : 129.25

IN U.E., CHIPTERS - 24 HOS/GAT CHEMITER, 24 HOS/GAT (1430 AR TO 4115 PM, CST)



Ann ann - Ang Shan 1997 a Sa ann Pil 1984 P. Marc . 1 1 (1987)

Product Name: 2-ETHYLKEXYLAMINE

Product Cade: 627011 MSDS Humber : 140

Version Date: 07/07/1997

Page 7 of 9

CHEMICAL STABILITY:

Stable.

CONDITIONS TO AVOID:

Hent, sparks, flame.

INCOMPATIBILITY:

May react vigorously with exidizing egents; include perchloretes, mitrates, permanganates, chromates, mitric acid. chromic acid, balogens and hydrogen peroxide. A reaction accompanied by a large best release occurs when mixed with acids; heat generated may cause boiling, splusbing and splattering. Avoid nitriter or sources of NOx: may form mitrosamined which are suspect carcinogons. Corrosive to copper and copper-containing alloys.

EXAMPOUS DECOMPOSITION PRODUCTS:

In the presence of sufficient oxygen, combustion may produce oxides of mitrogen and carbon dioxide. Witrogen oxide can react with water to produce mitric acid, Combustion under . exygen sterved conditions may produce numerous toxic products including carbon monoxide, cyanides and nitriles.

EXECUTIONS POLYMENICATION:

Will not occur.

— 11. TOXICOLOGICAL INFORMATION ---

Oral LD50

: 450 mg/kg (rats); Moderately toxic to

anibals.

: 600 mg/kg (rabbits): Hoderately toxic to Dogmai L050

animals by absorption.

Inhalation LCSO: > 125 and < 250 ppm (rate, 4 br): Hoderstely toxic to animals.

DI U.S., CHOMPEC - 14 HOLEFOLT COLANGER, 24 MAE/DAY (7.30 At TO 4:15 PM. CST)

T THANSPORTATION DORLEDSTF.....(800) 424 9104 PRODUCT ENTORMATION:.....(400) 635 5235 PRODUCT ENTORMATION:.....(1772) 641 6000



## A MARKET OF the Marchet Comp.

Product Name: 2-ETHYLHEXYLANINE Product Code: 627011 MSD5 Number : 140 Version Date: 07/07/1997 Page B of 9 President - July Style (1995 & Language PE PEA PAPING - 1 4 AME) ------ 12. ECOLOGICAL INFORMATION ------Mo information All notification, clear-up ar disposal should be carried out in accordance with tederal, state and local regulations. Preferred methods of waste disposal are incineration or biological treatment in federal/state approved facility. Mazardous waste (40 CFR 261): Yes; D001. ----- 14. TRANSPORT INFORMATION -----------: 2-Ethylhexylemine : 3, Flemmable Liquid : 8, Corrosive Liquid Shipping base Harard class Subsidiary barard : UNE2776 United Rations po. Packing group : III North American ER Guide . 132 DOT Reportable Quantity (RQ): None assigned ----- 15. REGULATORY INFORMATION — RECIPIENT MUST CONFUNICATE ALL PERTINENT INFORMATION HEREIN TO EMPLOYEES AND CUSTOMERS. STATE RECULATIONS The following chemicals associated with the product are subject to the right-to-know regulations in these states: 2-ETHYLHEXYLAMINE (104-75-6): PL. MA. MJ. TA 2-ETHYLHEXANOL (104-76-7): PL. MA. PA U.S. PEDERAL REGULATIONS We certify that all components are either on the TSCA inventory or qualify for an exemption. T TANKSPORTATION DOZNOBERY ...... (400) 424 9300 TOP G.E., CHESCIPLES - 34 MAR/OAY PRODUCT DESCRIPTION ......(100) 835 5235 9960007 DEFORMATION ......(972) 443 4400

CETAPLEE. 24 MIS/DAT (7:30 AX tO 4:15 PM, CST)



ويوس ويشتها دي به محمد ي

Print das - any types, 1897 | 60 pers PE PER PER PER - 18 MARS

Product Name: 2-ETHYLHEKYLAHINE

Product Code: 627011 MSDS Number : 140

Version Date: 07/07/1997

Page 9 of 9

## C.S. FEDERAL REGULATIONS (Confinued)

CCC ARAS

: No components listed

## ENVI KOMBERTAL

EARA 111

Acute health----- Yes
Chronic health----- Yes
Fire------ Yes
Sudden release of pressure-- No
Reactive------ No

#### INTERNATIONAL RESULATIONS

Listed on the chemical inventories of the following countries: Australia, Canada, Europe (EDGCS), Japan and Korea.

## ---- 16. OTHER INFORMATION -

## SEATURE INDICATORS:

The following sections have been revised:

SECTION 16. TRANSPORT INPONDATION

#### TOTAL PORT

the information contained berein is accurate to the best of our knowledge. We do not suggest or gustantee that any because listed berein are the only ones which exist. Calanase, left, makes no warranty of any kind, express or implied, concerning the safe use of his material in your process or in combination with other substances. Effects can be appreciated by other materials and/or this material may appreciate or said to the effects of other materials. This material may be released from gas, liquid, or solid materials made directly or indirectly from it. Over has the sole responsibility to determine the suitability of the materials for any was and the manner of use contemplated. User must meet all applicable selety and health standards, our knowledge. We do not suggest or guarantee that any hazards listed herein are the only once which exist.